# EXFOR Basics A Short Guide to the Nuclear Reaction Data Exchange Format

Victoria McLane National Nuclear Data Center

on behalf of the Nuclear Data Center Network

May 2001

Brookhaven National Laboratory
Upton, NY 11973-5000

## **DISCLAIMER**

This report was prepared as an account of work sponsored by an agency of the United States Government. Neither the United States Government nor any agency thereof, nor any of their employees, nor any of their contractors, subcontractors, or their employees, makes any warranty, express or implied, or assumes any legal liability or responsibility for the accuracy, completeness, or usefulness of any information, apparatus, product, or process disclosed, or represents that its use would not infringe privately owned rights. Reference herein to any specific commercial product, process, or service by trade name, trademark, manufacturer, or otherwise, does not necessarily constitute or imply its endorsement, recommendation, or favoring by the United States Government or any agency, contractor, or subcontractor thereof. The views and opinions of authors expressed herein do not necessarily state or reflect those of the United States Government or any agency, contractor thereof.

# **Table of Contents**

	Page
INTRODUCTION	1
EXCHANGE FILE FORMAT	2
Permitted character set	
EXFOR Records	
System identifiers	
POINTERS	5
DID CECTION	6
BIB SECTION  Information-identifier keywords	
Coded (machine-retrievable) information	
Free text	
Coding of nuclides and compounds	
COMMON AND DATA SECTIONS (Data Tables)	Ş
COMMON section	
DATA section	
APPENDIX A. Nuclear Reaction Data Centers	
APPENDIX B. Information-Identifier Keywords	
APPENDIX C. List of Dictionaries	
APPENDIX D. Covariance Data File Format	
APPENDIX E. Example of an EXFOR Entry	

# Acknowlegements

This work was performed under the auspices of the U. S. Department of Energy, Division of Nuclear Physics, Office of Science.

The author would like to thank the members of the Nuclear Data Center Network, especially, H. D. Lemmel and O. Schwerer of the International Atomic Energy Agency Nuclear Data Section, and S. Maev of the Russian Nuclear Data Center for their contributions.

#### INTRODUCTION

This manual is intended as a guide to users of nuclear reaction data compiled in the EXFOR format, and is not intended as a complete guide to the EXFOR System.<sup>1</sup>

EXFOR is the exchange format designed to allow transmission of nuclear reaction data between the Nuclear Reaction Data Centers. In addition to storing the data and its' bibliographic information, experimental information is also compiled. The status (*e.g.*, the source of the data) and history (*e.g.*, date of last update) of the data set is also included.

EXFOR is designed for flexibility in order to meet the diverse needs of the nuclear reaction data centers. It was originally conceived for the exchange of neutron data and was developed through discussions among personnel from centers situated in Saclay, Vienna, Livermore and Brookhaven. It was accepted as the official exchange format of the neutron data centers at Saclay, Vienna, Brookhaven and Obninsk, at a meeting held in November 1969.<sup>3</sup> As a result of two meetings held in 1975 and 1976<sup>4</sup> and attended by several charged-particle data centers, the format was further developed and adapted to cover all nuclear reaction data.

The exchange format should not be confused with a center-to-user format. Although users may obtain data from the centers in the EXFOR format, other center-to-user formats have been developed to meet the needs of the users within each center's own sphere of responsibility.

The EXFOR format, as outlined, allows a large variety of numerical data tables with explanatory and bibliographic information to be transmitted in a format:

- that is machine-readable (for checking and indicating possible errors);
- that can be read by personnel (for passing judgement on and correcting errors).

The data presently included in the EXFOR exchange file include:

- a "complete" compilation of experimental neutron-induced reaction data,
- a selected compilation of charged-particle-induced reaction data,
- a selected compilation of photon-induced reaction data.

For a complete guide to the EXFOR System, see EXFOR Systems Manual, Brookhaven National Laboratory report BNL-NCS-63330 (1999).

<sup>&</sup>lt;sup>2</sup> See Appendix A for a list of the Nuclear Reaction Data Centers and their areas of responsibilities.

<sup>&</sup>lt;sup>3</sup> See IAEA report INDC(NDS)-16/N (December 1969).

<sup>&</sup>lt;sup>4</sup> See IAEA report INDC(NDS)-69 (December 1975) and INDC(NDS)-77 (October 1976).

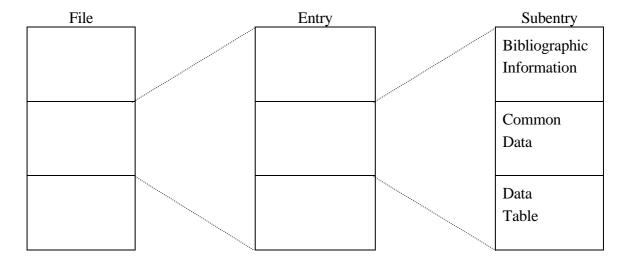
#### **EXCHANGE FILE FORMAT**

An exchange file contains a number of entries (works). Each entry is divided into a number of subentries (data sets). Each entry is assigned an accession number; each subentry is assigned a subaccession number (the accession number plus a subentry number). The subaccession numbers are associated with a data table throughout the life of the EXFOR system.

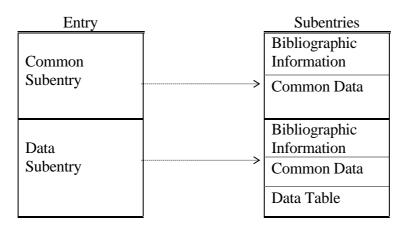
The subentries are further divided into:

- bibliographic, descriptive and bookkeeping information (hereafter called BIB information),
- common data that applies to all data throughout the subentry, and
- a data table.

The file may, therefore, be considered to be of the following form:



In order to avoid repetition of information that is common to all subentries within an entry or to all lines within a subentry, information may be associated with an entire entry or with an entire subentry. To accomplish this, the first subentry of each work contains only information that applies to all other subentries. Within each subentry, the information common to all lines of the table precedes the table. Two levels of hierarchy are thereby established:



<u>Permitted Character Set</u>. The following characters are permitted for use in the exchange format:

All Roman characters, A to Z and a to z All numbers, 0 to 9 The special characters:

+ (plus) > (greater than) (minus) (colon) (decimal point/full stop) (semi-colon) ! (right parenthesis) (exclamation mark) (left parenthesis) ? (question mark) (asterisk) & (ampersand) (slash) (number symbol) = (equals) (opening bracket) (apostrophe) (closing bracket) ] (comma) (quotation mark) % (percent) ~ (varies as sign) < (less than) @ (at symbol)

## **EXFOR Records**

EXFOR Exchange files consist of 80 character ASCII records. The format of columns 1-66 varies according to the record type as outlined in the following chapters. Columns 67-79 is used to uniquely identify a record within the file. The records on the file are in ascending order according to the record identification. Column 80 is reserved for an alteration flag.

<u>Record identification</u>. The record identification is divided into three fields: the accession number (entry), subaccession number (subentry), and record number within the subentry. The format of these fields is as follows.

Columns 67-71 Center-assigned accession number

72-74 Subaccession number

75-79 Sequence number

<u>Alteration flag (column 80).</u> The last column of each record contains the alteration flag, which is used to indicate that a record and/or following records has been altered (*i.e.*, added, deleted or modified) since the work was last transmitted. The flag field will normally contain a blank to indicate an unaltered record.

# **System Identifiers**

Each of the sections of an EXFOR file begins and ends with a system identifier. Each of the following system identifiers indicates the beginning of one of these sections.

TRANS - A file is the unit
- An entry is the unit
SUBENT - A subentry is the unit

A BIB Information section is the unit
 A common data section is the unit
 A data table section is the unit

- Modifier END preceding the basic system identifier, *e.g.*, ENDDATA, signals the end of the DATA unit.
- The modifier NO preceding the basic system identifier, *e.g.*, NOSUBENT, gives a positive indication that a unit is intentionally omitted.

The following system identifiers are defined.

1. A file is:

Headed by: TRANS cxxx yyyymmdd

*CXXX* = the center-identification character,<sup>5</sup>

yyyymmdd = date (year, month, and day) on which the transmission file was generated.

Ended by: **ENDTRANS** N1

N1 = number of entries (accession numbers) on the file.

2. An entry is:

Headed by: ENTRY N1 N2

N1 = 5-character accession number

N2 = Date of last update (or date of entry if never updated) (yyyymmdd)

Ended by: ENDENTRY N1

N1 - The number of subentries in the work.<sup>6</sup>

N2 - Presently unused (may be blank or zero).

3. A subentry is:

Headed by: SUBENT N1 N2

N1 = 8-character subaccession number (accession number and subentry number).

N2 = Date of last update (or date of entry if never updated) (yyyymmdd).

Ended by: ENDSUBENT N1

N1 - The number of records within the subentry.

If a subentry has been deleted, the following record is included in the file

NOSUBENT N1 N2

N1 = 8-character subaccession number.

N2 = Date of last alter.

<sup>5</sup> On files that contain entries with different file-identification characters, column 67 is assigned such that the record sorts at the beginning of the file.

<sup>6</sup> NOSUBENT records are counted as subentries when computing the number of subentries in an entry.

4. **A BIB** section is:

Headed by BIB N1 N2

N1 = Number of information-identifier keywords in the BIB section.

N2 = Number of records in the BIB section.

Ended by: **ENDBIB** N1

N1 - Number of records in BIB section.

If no BIB section is given the following record is included:

**NOBIB** 

5. A COMMON section is:

Headed by: **COMMON** N1 N2

N1 = Number of common data fields.

N2 = Number of records within the common section.

Ended by: ENDCOMMON N1

N1 = Number of records within the common section.

If no COMMON section is given, the following record is included:

**NOCOMMON** 

6. A DATA section is:

Headed by: **DATA** N1

N1 = Number of fields (variables) associated with each line of a data table.

N2

N2 = Number of data lines within the table (excluding headings and units).

Ended by: **ENDDATA** N1

N1 - Number of records within the data section.

If no DATA section is given, the following record is included:

**NODATA** 

#### **POINTERS**

Different pieces of EXFOR information may be linked together by pointers. A pointer is a numeric or alphabetic character (1,2...9,A,B,...Z) placed in the eleventh column of the information-identifier keyword field in the BIB section and in the field headings in the COMMON or DATA section.

Pointers may link, for example,

- one of several reactions with its data field;
- one of several reactions with a specific piece of information in the BIB section (*e.g.*, ANALYSIS), and/or with a value in the COMMON section, and/or with a field in the DATA section:
- a value in the COMMON section with any field in the DATA section.

In general, a pointer is valid for only one subentry. A pointer used in the first subentry applies to all subentries and has a unique meaning throughout the entire entry.

#### **BIB SECTION**

The BIB section contains the bibliographic information (e.g., reference, authors), descriptive information (e.g., neutron source, method, facility), and administrative information (e.g., history) associated with the data presented. It is identified on an exchange file as that information between the system identifiers BIB and ENDBIB.

## A BIB record consists of three parts:

columns 1-11: information-identifier keyword field,

columns 12-66: information field, which may contain coded information and/or free

text,

columns 67-80: record identification and alteration flag fields.

BIB information for a given data set consists of the information contained in the BIB section of its subentry together with the BIB information in subentry 001. That is, information coded in subentry 001 applies to all other subentries in the same entry. A specific information-identifier keyword may be included in either subentry or both.

## Information-identifier keywords

The information-identifier keyword is used to define the significance of the information given in columns 12-66. The keyword is left adjusted to begin in column 1, and does not exceed a length of 10 characters (column 11 is either blank, or contains a pointer, see Chapter 5).

These keywords may, in general, appear in any order within the BIB section, however, an information-identifier keyword is not repeated within any one BIB section. If pointers are present, they appear on the first record of the information to which they are attached and are not repeated on continuation records. A pointer is assumed to refer to all BIB information until either another pointer or a new keyword is encountered. As this implies, pointer-independent information for each keyword appears first.

#### **Coded (machine-retrievable) information**

Coded information may be used:

- to define the actual BIB information,
- as a link to the COMMON and DATA section,
- to enter associated numerical data.

Coded information is enclosed in parentheses and left adjusted so that the opening parenthesis appears in column 12. Several pieces of coded information may be associated with a given information-identifier keyword.

Codes for use with a specific keyword are found in the relevant dictionary. However, for some keywords, the code string may include retrievable information other than a code from one of the dictionaries.

In general, codes given in the dictionaries may be used singly or in conjunction with one or more codes from the same dictionary. Two options exist if more than one code is used:

a) two or more codes within the same set of parenthesis, separated by a comma;

**Example:** (SOLST,NAICR)

b) each code on a separate record, enclosed in it's own set of parenthesis starting in column 12, followed by free text.

```
Example: (SOLST) free text (NAICR) free text
```

For some cases, the information may be continued onto successive records. Information on continuation records does not begin before column 12 (columns 1-10 are blank and column 11 is blank or contains a pointer).

Note that some information-identifier keywords have no coded information associated with them and that, for many keywords that may have coded information associated with them, it need not always be present.

## Free text

Free text may be entered in columns 12-66 under each of the information-identifier keywords in the BIB section. The text follows any coded information on the record or may begin on a separate record; it may be continued onto any number of records.

The language of the free text is English.

# **Coding of nuclides and compounds**.

**Nuclides** appear in the coding of many keywords. The general code format is Z-S-A-X, where:

- Z is the charge number; up to 3 digits, no leading zeros
- S is the element symbol; 1 or 2 characters (Dictionary 8)
- A is the mass number; up to 3 digits, no leading zeroes. A single zero denotes natural isotopic composition.
- X is an isomer code denoting the isomeric state; this subfield is not used if there are no known isomeric states.

*X* may have the following values:

- G for ground state (of a nucleus which has a metastable state)
- M if only one metastable state is regarded
- M1 for the first metastable state
- M2 for the second, etc.
- T for sum of all isomers (limited to use within an isomeric ratio in SF4 of the reaction string)

```
Examples: 92-U-235 49-IN-115-M/T
```

<u>Compounds</u> may in some cases replace the nuclide code. The general format for coding compounds is either the specific compound code, taken from Dictionary 9, or the general code for a compound of the form *Z-S-*CMP.

Example: 26-FE-CMP

#### **COMMON AND DATA SECTIONS**

A data table is, generally, a function of one or more independent variables, e.g.,

- X vs. Y, e.g., energy, cross section
- X, X' and Y, e.g., energy and angle; differential cross section
- X, X' and X'' vs. Y, e.g., energy, secondary energy, angle, partial angular distribution.

When more than one representation of Y is present, the table may be X vs. Y and Y', with associated errors for X, Y and Y'(e.g., X = energy, Y = absolute cross section, Y' = relative cross section), and possible associated information. The criteria for grouping Y with Y' are that they both be derived from the same experimental information by the author of the data.

For some data, the data table does not have an independent variable X but only a function Y. (*Examples*: Spontaneous  $\overline{y}$ ; resonance energies without resonance parameters)

Additional variables may be associated with the data, e.g., errors, standards.

The format of the common data (COMMON) and data table (DATA) sections is identical. Each section is a table of data containing the data headings and units associated with each field. The difference between the common data and data table is:

- The common data contains constant parameters that apply to each line of a point data table:
- The data table contains fields of information; each field, generally, contains values as a function of one or more independent variables (*e.g.*, angle, angular error, cross section, cross section error), *i.e.*, one or more lines of data.

Each physical record may contain up to six information fields, each 11 columns wide. If more than six fields are used, the remaining information is contained on the following records. Therefore, a data line consists of up to three physical records. The number of fields in a data line is restricted to 18.

Records are not packed; rather, individual point information is kept on individual records; *i.e.*, if only four fields are associated with a data line, the remaining two fields are left blank, and, in the case of the data table, the information for the next line begins on the following record. These rules also apply to the headings and units associated with each field.

#### The content of the COMMON and DATA sections are as follows:

- <u>Field headings</u>: a data heading left adjusted to the beginning of each field (columns 1, 12, 23, 34, 45, 56), plus, perhaps, a pointer placed in the last (11<sup>th</sup>) column of a field.
- Data units: left adjusted to the beginning of each field (columns 1, 12, 23, 34, 45, 56).
- Numerical data: FORTRAN-readable using a floating-point format, as follows.
  - A decimal point is always present, even for integers.
  - A decimal number without an exponent can have any position within the 11-character field.
  - No blank is allowed following a sign (+ or -).
  - A plus sign may be omitted, except that of an exponent when there is no E.

• In an exponential notation, the exponent is right adjusted within the 11-character field. The mantissa may have any position.

The values are either zero or have absolute values between 1.0000E-38 and 9.999E+38.

## **COMMON Section**

The COMMON section is identified as that information between the system identifiers COMMON and ENDCOMMON. In the common data table, only one value is entered for a given field, and successive fields are not integrally associated with one another.

An example of a common data table with more than 6 fields:

1	12	23	34	45	56	66
COMMON						
EN	EN-ERR	EN-RSL	E-LVL	E-LVL	MONIT	
MONIT-ERR						
MEV	MEV	MEV	MEV	MEV	MB	
MB						
2.73	0.02	0.05	2.73	2.78	3.456	
0.123						
ENDCOMMON						

# **DATA Section**

The DATA section is identified as that information between the system identifiers DATA and ENDDATA. In the DATA table, all entries on a record are integrally associated with an individual point. Independent variables precede dependent variables, and are monotonic until the value of the preceding independent variable, if any exist, changes.

Every line in a data table gives data information. This means, for example, that a blank in a field headed DATA is permitted only when another field contains the data information on the same line, e.g., under DATA-MAX. In the same way, each independent variable occurs at least once in each line (e.g., either under data headings E-LVL or E-LVL-MIN, E-LVL-MAX, see example following). Supplementary information, such as resolution or standard values, is not given on a line of a data table unless the line includes data information. Blanks are permitted in all fields.

An example of a point data table is shown below with its associated DATA and ENDDATA records.

1		12	23	34	45	56	66
L	ATA						
A	MG	ANG-ERR	DATA	DATA-ERR	DATA-MAX		
A	DEG	ADEG	MB/SR	MB/SR	MB/SR		
1	.0.7	1.8	138.	8.5			
2	2.9	1.2	127.	4.2			
3	9.1	0.9			83.2		
4	6.7	0.7	14.8	2.9			
E	NDDATA						

# Appendix A

# **Nuclear Reaction Data Centers**

This appendix contains a list of the members of the Nuclear Data Center Network, along with information on how to contact them. Also list are the entry series for which each of the data centers is responsible.

# Principal Centers and their services areas.<sup>7</sup>

United States and Canada			
National Nuclear Data Center, Bldg. 197D Brookhaven National Laboratory Upton, NY, 11973-5000 U.S.A.	Center codes: 1, C, L, P, T Telephone: +1 631-344-2902 Fax: +1 631-344-2806 Email: nndc@bnl.gov or nndcnn@bnl.gov www.nndc.bnl.gov		
O. E. C. D. Nuclear Energy Agency Member C	<u>Countries</u>		
NEA Data Bank 12, boulevard des Iles 92130 Issy-les-Moulineaux, FRANCE	Center codes: 2, O Telephone: +33 (1) 4524 1071 Fax: +33 (1) 4524 1110 Email:nea@nea.fr or name@nea.fr www.nea.fr		
Countries of the former Soviet Union			
Federal Research Center IPPE Centr Yadernykh Dannykh Ploschad Bondarenko 249 020 Obninsk, Kaluga Region, RUSSIA	Center codes: 4, Q Telephone: +7 084-399-8982 Fax: +7 095-883-3112 Email: name@cjd.obninsk.ru rndc.ippe.obninsk.ru		
Remaining countries			
IAEA Nuclear Data Section Wagramerstr. 5, P.O.Box 100 A-1400 Vienna, AUSTRIA	Center codes: 3, D, G, V. Telephone: +43 (1) 2360 1709 Fax: +43 (1) 234 564 Email: _name@iaeand.iaea.or.at www-nds.iaea.or.at		

# Other participating centers.

National Scientific Research Center Kurchatov Institute Russia Nuclear Center 46 Ulitsa Kurchatova 123 182 Moscow, RUSSIA	Center codes: A, B Email: feliks@polyn.kiae.su
Institute of Nuclear Physics Moskovskiy Gos. Universitet Vorob'evy Gory 119 899 Moscow, RUSSIA	Center code: M Email: varlamov@cdfe.npi.msu.ru
China Nuclear Data Center China Institute of Atomic Energy	Center code: S Email: cndc@mipsa.ciae.ac.cn

<sup>&</sup>lt;sup>7</sup> The four principal centers are responsible for maintaining customer services for the area given.  $^{8}$  nn =first and last initial of person to be contacted, e.g., NNDCCD@BNL.GOV.

P.O. BOX 275 (41) Beijing 102413, CHINA	
Japan Charged Particle Reaction Group Dept. of Physics Hokkaido University Kita-10 Nisha-8, Kita-ku Sapporo 060, JAPAN	Center code: E, R Email: kato@sci.hokaido.ac.jp
Dr. F. T. Tárkányi Cyclotron Application Department ATOMKI, Institute of Nuclear Research Bem Tér 18/c, P. O. Box 51 H-4001 Debrecen, HUNGARY	Contributes data under center code D Email: tarkanyi@atomki.hu
Russian Federal Center - VNIIEF Sarov, Nizhni Novgorod Region 607 190 pr. Mira 37, RUSSIA	Center code: F Email: dunaeva@expd.vniief.ru

# Appendix B

# **Information Identifier Keywords**

This appendix provides a listing of all information-identifier keywords, along with details about their use. The keywords appear in alphabetical order.

<u>ADD-RES</u>. Gives information about any additional results obtained in the experiment, but which are not compiled in the data tables. Codes are given in Dictionary 20.

Example: ADD-RES (RANGE) Range of recoils measured.

<u>ANALYSIS</u>. Gives information as to how the experimental results have been analyzed to obtain the values given under the heading DATA which actually represent the results of the analysis. Codes are found in Dictionary 23.

Example: ANLAYSIS (MLA) Breit-Wigner multilevel analysis

**ASSUMED** Gives information about values assumed in the analysis of the data, and about COMMON or DATA fields headed by ASSUM or its derivatives. The format of the code is:

(heading,reaction,quantity)

<u>Heading field</u>: data heading to be defined.

Reaction field and quantity field: coded as under the keyword REACTION.

Example:

ASSUMED (ASSUM, 6-C-12(N, TOT),,SIG)

**AUTHOR**. Gives the authors of the work reported.

Example:

AUTHOR (R.W.McNally Jr, A.B.JONES)

**<u>COMMENT</u>**. Gives pertinent information which cannot logically be entered under any other of the keywords available.

<u>CORRECTION</u>. Gives information about corrections applied to the data in order to obtain the values given under DATA. See also **LEXFOR**, **Correction**.

<u>COVARIANCE</u>. Gives covariance information provided by the experimentalist, or to flag the existence of a covariance data file. See Appendix C for covariance file format.

Example: COVARIANCE (COVAR) COVARIANCE FILE EXISTS AND MAY BE OBTAINED ON REQUEST.

**CRITIQUE**. Gives comments on the quality of the data presented in the data table.

<u>**DECAY-DATA**</u>. Gives the decay data for any nuclide occurring in the reaction measured as assumed or measured by the author for obtaining the data given<sup>9</sup>. The general format of the coding string consists of three major fields which may be preceded by a decay flag:

((decay flag)nuclide,half-life,radiation).

<u>Flag</u>. A fixed-point number that also appears in the data section under the data heading DECAY-FLAG. If the flag may be omitted, its parentheses are also omitted.

Nuclide field. A nuclide code.

<u>Half-life field</u>. The half-life of the nuclide specified, coded as a floating-point number, followed by a unit code with the dimensions of TIME.

<u>Radiation field</u>. Consists of three subfields: (type of radiation, energy, abundance) This field may be omitted, or repeated (each radiation field being separated by a comma). The absence of any subfield is indicated by a comma; trailing commas are not included.

<u>SF1. Type-of-radiation</u>. A code from Dictionary 13. Where two or more different decay modes are possible and are not distinguished in the measurement, two or more codes are given; each separated by a slash. (See Example b, following).

<u>SF2</u>. Energy. The energy of the radiation in keV, coded as a floating-point number. In the case of two or more unresolved decays, two or more energies, or a lower and upper energy limit, are given, each separated by a slash. (See Example e).

<u>SF3.</u> Abundance. The abundance of the observed per decay, coded as a floating-point number.

#### **Examples**

```
a) DECAY-DATA (60-ND-140,3.3D)
                                                 (radiation field omitted)
b) DECAY-DATA (59-PR-140,,B+/EC,,0.500)
                                                 (half-life and decay
                                                                       energy
omitted)
c) DECAY-DATA (25-MN-50-G, 0.286SEC, B+, 6610.) (abundance omitted)
                                                          (decay flag, all fields
d) DECAY-DATA ((1.)60-ND-138,5.04HR,DG,328.,0.065)
                                                          present)
e) DECAY-DATA (60-ND-139-M,5.5HR,DG,708./738.,0.64)
                                                         (the abundance given
                                                 is the total abundance of both \gamma
                                                 rays)
f) DECAY-DATA (60-ND-139-G, 30.0MIN, B+,,0.257,
                                     DG,405.,0.055)
                (60-ND-139-M,5.5HR, DG,738.,0.37,
                                      DG,982.,0.29,
                                      DG,708.,0.27,
                                      DG, 403., 0.03,
                                      B+,,0.006)
```

<sup>9</sup> Decay data relevant to the monitor reaction are coded under the keyword DECAY-MON and not under DECAY-DATA.

\_

<u>**DECAY-MON**</u>. Gives the decay data assumed by the author for any nuclide occurring in the monitor reaction used. The coding rules are the same as those for DECAY-DATA, except that there is no flag field.

**<u>DETECTOR.</u>** Gives information about the detector(s) used in the experiment. Codes are found in Dictionary 22. If the code COIN is used, then the codes for the detectors used in coincidence follow within the same parenthesis;

Example: DETECTOR (COIN, NAICR, NAICR)

**EMS-SEC**. Gives information about secondary squared effective mass of a particle or particle system, and to define secondary-mass fields given in the data table. The format of the coded information is: (heading, particle).

<u>Heading Field</u> contains the data heading or the root<sup>10</sup> of the data heading to be defined. <u>Particle Field</u> contains the particle or nuclide to which the data heading refers. The code is:

either a particle code from Dictionary 13.

or a nuclide code.

Example: EMS-SEC (EMS1,N) (EMS2,P+D)

**EN-SEC**. Gives information about secondary energies, and to define secondary-energy fields given in the data table. The format of the coded information is: (heading,particle).

Heading Field. Contains the data heading or the root of the data heading to be defined.

<u>Particle Field</u>. Contains the particle or nuclide to which the data heading refers. The code is:

either a particle code from Dictionary 13.

or a nuclide code.

Example: EN-SEC (E1,G) (E2,N) (E-EXC,3-LI-7

**ERR-ANALYS**. Explains the sources of uncertainties and the values given in the COMMON or DATA sections under data headings of the type ERR- or -ERR. The general code format is (heading, correlation factor) free text

Heading Field. Contains the data heading or the root<sup>11</sup> of the data heading to be defined.

<u>Correlation Factor Field</u> contains the correlation factor, coded as a floating point number.

#### Example:

\_

```
BIB
...
ERR-ANALYS (EN-ERR) followed by explanation of energy error
(ERR-T) followed by explanation of total uncertainty
(ERR-S) followed by explanation of statistical uncertainty
```

 $<sup>^{10}</sup>$  Root means that the data heading given will also define the same heading followed by -MIN, -MAX or -APRX.

 $<sup>^{11}</sup>$  Root means that the data heading given also defines the heading preceded by + or -.

**EXP-YEAR**. Defines the year in which the experiment was performed when it differs significantly from the data of the references given (e.g., classified data published years later).

Example: EXP-YEAR (1965)

**FACILITY.** Defines the main apparatus used in the experiment. The facility code from Dictionary 18 may be followed by an institute code from Dictionary 3, which specifies the location of the facility.

Example: FACILITY (CHOPF, 1USACOL) (SPECC, 1USABNL)

<u>LAG</u> . Provides in	formation to spe	ecific lines in a	data table. See also LEXFOR, Flags.
Example:	BIB		
	FLAG	(1.) Data av	eraged from 2 runs
		(2.) Modifie	d detector used at this energy
	ENDBIB		
	DATA		
	EN	DATA	FLAG
	KEV	MB	NO-DIM
	1.2	123.	1.
	2.3	234.	
	3.4	456.	2.
	ENDDATA		

**HALF-LIFE**. Gives information about half-life values and defines half-life fields given in the data table. The general coding format is: (heading,nuclide)

Example: HALF-LIFE (HL1,41-NB-94-G) (HL2,41-NB-94-M)

**HISTORY**. Documents the handling of an entry or subentry. The general format of the code is: (yyyymmddX), where yyyymmdd is the date (year,month,day) and X is a code from Dictionary 15.

Example: HISTORY (19940312C)

(19960711A) Data units corrected.

**INC-SOURCE**. Gives information on the source of the incident particle beam used in the experiment. Codes are found in Dictionary 19.

Example: INC-SOURCE (POLNS,D-T)

INC-SOURCE (MPH=13-AL-27(N,A)11-NA-24)

**INC-SPECT.** Provides free text information on the characteristics and resolution of the incident-projectile beam.

**INSTITUTE**. Designates the laboratory, institute, or university at which the experiment was performed, or with which the authors are affiliated. Codes are given in Dictionary 3.

```
Examples: INSTITUTE (1USAGA, 1USALAS)
INSTITUTE (2FR SAC)
```

**<u>LEVEL-PROP</u>**. Gives information on the spin and parity of excited states. The general format of the code is ((flag) nuclide, level identification, lever properties)

<u>Flag</u>. Coded as a fixed-point number that appears in the data section under the data heading LVL-FLAG. When the flag is omitted, its parentheses are also omitted.

Nuclide. Coded is a nuclide, except that the use of the extension G is optional.

<u>Level identification</u>. Identification of the level whose properties are specified, given as either a level energy or level number. If the field omitted, its separating comma is omitted.

<u>Level Energy</u>. The field identifier E-LVL= followed by the excited state energy in MeV, coded as a floating-point number which also appears in the data section under the data heading E-LVL.

<u>Level Number</u>. The field identifier LVL-NUMB= followed by the level number of the excited state, coded as a fixed-point number which also appears in the data section under the data heading LVL-NUMB.

<u>Level properties</u>. Properties for the excited state, each preceded by a subfield identification. At least one of the fields must be present. If the field is omitted, its separating comma is omitted.

<u>Spin</u>. The field identifier SPIN=, followed by the level spin coded as a floating point number. For an uncertain spin assignment, two or more spins may be given, each separated by a slash.

<u>Parity</u>. The field identifier PARITY=, followed by the level parity, coded as e.g., +1. or -1.

## Examples:

```
LEVEL-PROP (82-PB-206,E-LVL=0.,SPIN=0./1.,PARITY=+1.) (82-PB-206,E-LVL-1.34,SPIN+3.,PARITY=+1.) LEVEL-PROP ((1.)82-PB-206,,SPIN=0./1.,PARITY=+1.) ((2.)82-PB-206,,SPIN=3.,PARITY=+1.) LEVEL-PROP (82-PB-207,LVL-NUMB=2.,SPIN=1.5,PARITY=-1)
```

**METHOD**. Describes the experimental technique(s) employed in the experiment. Codes are found in Dictionary 21.

```
Example: METHOD (RCHEM) Radiochemical separation
```

MISC-COL. Defines fields in the COMMON or DATA sections headed by MISC and it derivatives.

```
Example: MISC-COL (MISC1) Free text describing 1st miscellaneous field (MISC2) Free text describing 2nd miscellaneous field
```

<u>MOM-SEC</u>. Gives information about secondary linear momentum, and defines secondary-momentum fields given in the data table. The general code format is: (heading,particle)

<u>Heading Field</u>: the data heading or root<sup>12</sup> of the data heading to be defined.

Particle Field: the particle or nuclide to which the data heading refers. The code is:

either a particle code from Dictionary 13.

or a nuclide code.

Example: MOM-SEC (MOM-SEC1,26-FE-56) (MOM-SEC2,26-FE-57)

**MONITOR**. Gives information about the standard reference data (standard, monitor) used in the experiment and defines information coded in the COMMON and DATA sections under the data heading MONIT, *etc*. The general coding format is ((heading) reaction)

<u>Heading Field</u>. Contains the data heading of the field in which the monitor value is given. If the heading is omitted, its parenthesis is omitted.

<u>Reaction Field</u>. The coding rules are identical to those for REACTION, except that subfields 5 to 9 may be omitted if the reaction is known.

## Example:



**MONIT-REF**. Gives information about the source reference for the standard (or monitor) data used in the experiment.

The general code format is ((heading)subaccession#,author,reference)

<u>Heading Field</u>: Data heading of the field in which the standard value is given. If the heading is omitted, its parentheses are also omitted.

<u>Subaccession Number Field</u>: Subaccession number for the monitor data, if the data is given in an EXFOR entry. Cnnnn001 refers to the entire entry; Cnnnn000 refers to a yet unknown subentry.

Author Field. The first author, followed by "+" when more than one author exists.

Reference Field. May contain up to 6 subfields, coded as under REFERENCE.

#### Example:

MONIT-REF ((MONIT1)BOO17005,J.GOSHAL,J,PR,80,939,1950) ((MONIT2),A.G.PANONTIN+,J,JIN,30,2017,1968)

<sup>&</sup>lt;sup>12</sup> Root means that the data heading given will also define the same heading followed by -MIN, -MAX or -APRX.

<u>PART-DET</u>. Gives information about the particles detected directly in the experiment. Particles detected in a standard/monitor reaction are not coded under this keyword. The code is either a code from Dictionary 13, or, for particles heavier than  $\alpha$  particles, a nuclide code. Particles detected pertaining to different reaction units within a reaction combination are coded on separate records in the same order as the corresponding reaction units.

```
Example: PART-DET (A)
PART-DET (3-LI-6)
```

**RAD-DET**. Gives information about the decay radiations (or particles) and nuclides observed in the reaction measured. The general format of the code is ((flag)nuclide, radiation).

<u>Flag</u> is a fixed-point number which appears in the data section under the data heading DECAY-FLAG. If the field is omitted, its parentheses are also omitted.

Nuclide contains a nuclide code.

<u>Radiation</u> contains one or more codes from Dictionary 33, each separated by a comma.

## Examples:

```
RAD-DET (25-MN-52-M,DG,B+)
RAD-DET (48-CD-115-G,B-)
(49-IN-115-M,DG)
RAD-DET ((1.)48-CD-115-G,B-)
((2.)49-IN-115-M,DG)
```

**REACTION**. Specifies the data presented in the DATA section in fields headed by DATA<sup>13</sup>. The general format of the code is (reaction, quantity, data-type).

**Reaction field**. The reaction field consists of 4 subfields.

SF1. Target nucleus. Contains either:

a) a nuclide code.

A = 0 denotes natural isotopic abundance.

- b) a compound code.
- c) a variable nucleus code ELEM and/or MASS

```
Example: (ELEM/MASS(0,B-),,PN)
```

SF2. Incident projectile. Contains one of the following:

- a) a particle code from Dictionary 28.
- b) for particles heavier than an  $\alpha$ , a nuclide code.

SF3. Process. Contains one of the following:

- a) a process code from Dictionary 30, e.g., TOT.
- b) a article code from Dictionary 29 which may be preceded by a multiplicity factor, whose value may be  $2\rightarrow 99^{14}$ , e.g., 4A.

<sup>&</sup>lt;sup>13</sup> And similar headings such as DATA-MIN, DATA-MAX, etc.

<sup>&</sup>lt;sup>14</sup> In the few cases where the multiplicity factor may exceed 99, the *Variable Number of Emitted Nucleons Formalism* may be used, see page 6.7.

c) for particles heavier than  $\alpha$ , a nuclide code.

*Examples*: 8-0-16

8-0-16+8-0-16

d) combinations of a), b) and c), with the codes connected by '+'.

**Examples**: HE3+8-0-16 A+XN+YP

If SF5 contains the branch code UND<sup>15</sup> (undefined), the particle codes given in SF3 represent only the sum of emitted nucleons, implying that the product nucleus coded in SF4 has been formed via different reaction channels. The code (DEF) in SF5 denotes that it is not evident from the publication whether the reaction channel is undefined or defined.

<u>SF4. Reaction Product</u>. In general, the heaviest of the products is defined as the reaction product (also called residual nucleus). In the case of two reaction products with equal mass, the one with the larger Z is considered as the *heavier* product. Exceptions or special cases are:

• If SF5 contains the code SEQ, indicating that the sequence of several outgoing particles and/or processes coded in SF3 is meaningful, the nuclide to be coded in SF4 is the heaviest of the final products.

```
Example: (5-B-10(N,A+T)2-HE-4,SEQ,SIG)
```

• Where emission cross sections, production cross sections, product yields, *etc.*, are given for specified nuclides, particles, or gammas, the product considered is defined as the reaction product (even if it is not the heaviest of several reaction products).

This subfield contains:

either a blank,

**Example:** (26-FE-56(N,EL),,WID)

or a nuclide code.

**Example:** (51-SB-123(N,G)51-SB-124-M1+M2/T)

or, a variable nucleus codes:

Example: (92-U-235(N,F)ELEM/MASS,CUM,FY)

**Quantity** consists of four subfields, each separated by a comma. All combinations of codes allowed in the quantity field are given in Dictionary 36.

<u>SF5 Branch</u>. Indicates a partial reaction, *e.g.*, to one of several energy levels.

<u>SF6 Parameter</u>. Indicates the reaction parameter given, *e.g.*, differential cross section.

 $<sup>^{15}</sup>$  The code UND is presently used only for charged particle reaction data.

<u>SF7 Particle Considered</u>. Indicates to which of several outgoing particles the quantity refers. <sup>16</sup> Multiple codes, *e.g.*, for the correlation between outgoing particles, all particles are separated by a slash.

<u>SF8 Modifier</u>. Contains information on the representation of the data, e.g., relative data.

**Data Type Field**. Indicates whether the data are experimental, theoretical, evaluated, *etc*. Codes are found in Dictionary 35.

**Variable Nucleus**. For certain processes, the data table may contain yield or production cross sections for several nuclei which are entered as variables in the data table. In this case, either SF1 or SF4 of the REACTION keyword contain one of the following codes:

- if the Z (charge number) of the nuclide is given in the data table.

MASS - if the A (mass number) of the nuclide is given in the data table.

ELEM/MASS - if the Z and A of the nuclide are given in the data table.

The nuclei are entered in the common data or data table as variables under the data headings ELEMENT and/or MASS with the units NO-DIM.

If the data headings ELEMENT and MASS are used, a third field with the data heading ISOMER is used when isomer states are specified:

- 0. = ground state (used only if nuclide has also an isomeric state),
- 1. = first metastable state (or the metastable state when only one is known),
- 2. = second metastable state, etc.

Decay data for each entry under ELEMENT/MASS(ISOMER) and their related parent or daughter nuclides may be given in the usual way under the information-identifier keyword DECAY-DATA. Entries under the data headings ELEMENT/MASS(ISOMER) are linked to entries under DECAY-DATA (and RAD-DET, if present) by means of a decay flag.<sup>17</sup>

#### Example:

BIB REACTION (...(...,F)ELEM/MASS,...) ENDBIB NOCOMMON DATA ISOMER DATA Ε'Ν ELEM MASS NO-DIM NO-DIM NO-DIM MEV R 148. 61. 0. 61. 148. 1. 61. 149. 62. 149.

<sup>16</sup> Note that the particle considered is not necessarily identical to the particle detected, *e.g.*, the angular distribution of an outgoing particle which has been deduced from a recoil particle

<sup>17</sup> If the half-life is the only decay data given, this may be entered in the data table under the data heading HL, although this is not recommended.

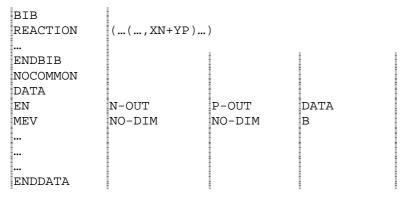
**Variable Number of Emitted Nucleons**. Where mass and element distributions of product nuclei have been measured, the sum of outgoing neutrons and protons may be entered as variables in the data table. In this case SF3 of the REACTION keyword contains at least one of the following codes:

XN - variable number of neutrons given in the data table.

YP - variable number of protons given in the data table.

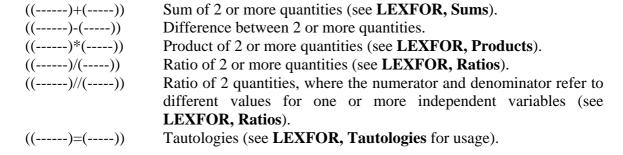
The numerical values of the multiplicity factors *X* and *Y* are entered in the data table under the data headings N-OUT and P-OUT, respectively.

## Example:



**Reaction Combinations.** For experimental data sets referring to complex combinations of materials and reactions, the code units defined in this section can be connected into a single machine-retrievable field, with appropriate separators and properly balanced parentheses. The complete reaction combination is enclosed in parentheses.

The following reaction combinations are defined:



When a reaction combination contains the separator "//", the data table will contain at least one independent variable pair with the data heading extensions -NM and -DN.

# Example:

BIB							
REACTION	(((92-U-238(I	(((92-U-238(N,F)ELEM/MASS,CUM,FY,,FIS)/					
	(92-U-238(N,	92-U-238(N,F)42-MO-99,CUM,FY,,FIS))//					
	((92-U-235(N	((92-U-235(N,F)ELEM/MASS,CUM,FY,,MXW)/					
	(92-U-235(N,	F)42-MO-99,	CUM, FY,, MXW)	))			
RESULT	(RVAL)						
•••		_					
ENDBIB							
COMMON							
EN-DUM-NM	EN-DUM-DN						
MEV	EV						
1.0	0.0253						
ENDCOMMON							
DATA							
ELEMENT	MASS	DATA					
•••							
ENDDATA							

**REFERENCE**. Gives information on references that contain information about the data coded. Other related references are not coded under this keyword (see REL-REF, MONIT-REF). The general coding format is (reference type, reference, date).

The format of the reference field is dependent on the reference type. The general format for each reference type follows.

## Type of Reference = B or C; Books and Conferences.

General code format: (B or C,code,volume,(part),page(paper #),date). Codes from Dictionary 7.

#### Examples:

```
(C,67KHARKOV,,(56),196702) Kharkov Conference Proceedings, paper #56, February 1967.

(C,66WASH,1,456,196603) Washington Conference Proceedings, Volume 1, page 456, March 1966

(B,ABAGJAN,,123,1964) Book by Abagjan, page 123, published in 1964.
```

#### Type of Reference = J: Journals.

General code format is (J,code,volume,(issue #),page,date). Codes are from Dictionary 5.

#### Examples:

```
(J, PR, 104, 1319, 195612) Phys. Rev. Volume 104, page 1319, December 1956 (J, XYZ, 5, (2), 89, 196602) Journals XYZ, Volume 5, issue #2, page 89, February 1966
```

#### Type of Reference = P or R or S; Reports.

General code format: (P or R or S,code-number,date). Codes from Dictionary 6.

# Examples:

```
(R,JINR-P-2713,196605) Dubna report, series P, number 2713, May 1966.

(P,WASH-1068,185,196603) WASH progress report number 1068, page 185, March 1966.
```

Type of Reference = T, or W; Thesis or Private Communication.

General code format: (W or T,author,page,date)

Examples:

```
(W,BENZI,19661104) private communication from Benzi, November 4, 1966. (T,ANONYMOUS,58,196802) thesis by Anonymous, page 58, February 1968.
```

**<u>REL-REF.</u>** Gives information on references related to, but not directly pertaining to, the work coded. The general code format is: (code,subaccession#,author,reference).

Code: code from Dictionary 17.

<u>Subaccession #</u>: EXFOR subaccession number for the reference given, if it exists. Cnnnn001 refers to the entire entry Cnnnn. Cnnnn000 refers to a yet unassigned subentry within the entry Cnnnn.

<u>Author</u>: first author, coded as under AUTHOR, followed by + when more than one author exists.

Reference: coded as for REFERENCE.

## Example:

```
(C,B9999001,A.B.NAME+,J,XYZ,5,(2),90,197701) Critical remarks by A.B.Name, et al., in journal XYZ, volume 5, issue #2, p. 90, January 1977.
```

**RESULT**. Describes commonly used quantities that are coded as REACTION combinations.

```
Example: REACTION ((Z-S-A(N,F)ELEM/MASS,CUM,FY)/(Z-S-A(N,F)MASS,CHN,FY))
RESULT (FRCUM)
```

**SAMPLE**. Used to give information on the structure, composition, shape, *etc.*, of the measurement sample.

<u>STATUS</u>. Givews information on the status of the data presented. Entered in one of the general code formats, or for cross reference to another data set, the general code format is: (code,subaccession#)

Code: code from Dictionary 16.

• Subaccession# Field: cross-reference to an EXFOR subaccession number, see REL-REF.

#### Example:

```
STATUS (SPSDD, 10048009) - this subentry is superseded by subentry 10048009.
```

**TITLE**. Gives the title for the work referenced.

# **Appendix C**

# **COVARIANCE DATA FILE FORMAT**

Where covariance files are large, the covariance data may be stored in a separate covariance file. The existance of the file will be indicated in the corresponding EXFOR data set under the information-identifier keyword COVARIANCE, see Appendix B, COVARIANCE.

There are three record types in the covariance file:

- comment records,
- data records,
- end records.

# **Comment record format**

Column	1	C
	2 - 9	Data set number (subaccession number)
	10	(blank)
	11 - 80	Comment which includes covariance type and format

# **Data record format**

Column	1	D
	2 - 9	Data set number (subaccession number)
	10	(blank)
	11 - 80	Data in format given on comment record

## **End record format**

Column	1	E
	2 - 9	Data set number (subaccession number)
	10 - 80	(blank)

# Appendix D

## **Table of Dictionaries**

The EXFOR System Dictionaries list all keywords and codes used in the EXFOR entries. Listings are included for the following dictionaries. Where the dictionary is large, the most used codes are given. A complete listing of all dictionaries and codes is available from any of the Nuclear Reaction Data Centers.

	Page
Dictionary 3. Institutes	D.3
Dictionary 4. Reference Type	D.7
Dictionary 5. Journals	D.7
Dictionary 7. Conference and Books	D.10
Dictionary 15. History	D.12
Dictionary 16. Status	D.13
Dictionary 17. Rel-Ref	D.13
Dictionary 18. Facility	D.14
Dictionary 19. Incident Source	D.15
Dictionary 20. Additional Results	D.16
Dictionary 21. Method.	D.17
Dictionary 22. Detectors	D.19
Dictionary 23. Analysis	D.20
Dictionary 24. Data Headings	D.21
Dictionary 30. Process	D.22
Dictionary 33. Particles	D.23
Dictionary 34. Modifiers (REACTION SF8)	D.24
Dictionary 35. Data-Type (REACTION SF9)	D.25
Dictionary 36. Quantities (REACTION SF5-7)	D.26
Dictionary 37. Result	D.30

**Dictionary 3. Institutes**: used with the keywords INSTITUTE and FACILITY. The first character of the codes designates the area of responsibility (see Appendix A), the next three characters designate the country, and the last three characters specify the institute. A subset containing some of the most frequently used codes is given here.

### Area 1: United States and Canada

Area 1: United State	es and Canada
Canada	
1CANCRC	A.E.C.L., Chalk River, Ontario
1CANMCM	McMaster University, Hamilton, Ontario
1CANTMF	Tri University Meson Facility, Vancouver, B.C.
United States	
1USAANL	Argonne National Laboratory, Argonne, IL
1USAARK	Univ. of Arkansas, Fayetteville, AR
1USABNL	Brookhaven National Laboratory, Upton, NY
<b>1USABNW</b>	Pacific Northwest Laboratories, Richland, WA
1USABRK	Univ. of Calif. Lawrence Berkeley Lab., Berkeley, CA
1USACOL	Columbia University, New York, NY
1USADAV	University of California, Davis, CA
<b>1USADKE</b>	Duke University, Durham, NC
1USAFSU	Florida State University, Tallahasse, FL
1USAGEO	University of Georgia, Athens, GA
1USAGGA	Gulf General Atomic, San Diego, CA
<b>1USAGIT</b>	Georgia Institiute of Technology, Atlanta, GA
1USAHAN	Hanford Atomic Products, Richland, WA
1USAINL	Idaho Nuclear Engineering Lab., Idaho Falls, ID
1USAINU	Indiana University, Bloomington, IN
1USAKAP	Knolls Atomic Power Laboratory, Schenectady, NY
<b>1USAKTY</b>	University of Kentucky, Lexington, KY
1USALAS	Los Alamos National Laboratory, NM
1USALRL	Lawrence Livermore National Laboratory, Livermore, CA
1USALTI	University of Lowell, Lowell, MA
1USAMHG	University of Michigan, Ann Arbor, MI
<b>1USAMIT</b>	Massachusetts Institute of Technology, Cambridge, MA
<b>1USAMRY</b>	University of Maryland, College Park, MD
<b>1USANBS</b>	National Bureau of Standards, Washington, DC
<b>1USANIS</b>	National Inst. of Standards & Techn., Gaithersburg, MD
<b>1USANOT</b>	Univ. of Notre Dame, Notre Dame, IN
1USAOHO	Ohio University, Athens, OH
1USAORL	Oak Ridge National Laboratory, Oak Ridge, TN
1USARPI	Rensselaer Polytechnic Institute, Troy, NY
<b>1USATEX</b>	Univ. of Texas, Austin, TX
1USATNL	Triangle Universities Nuclear Lab., Durham, NC
<b>1USAWIS</b>	University of Wisconsin, Madison, WI

Area 2: OECD Countries Austria 2AUSIRK Inst. fuer Radiumforschung und Kernphysik, Vienna Belgium 2BLGMOL C.E.N., Mol Denmark 2DENRIS Riso, Roskilde Finland 2SF JYV Jyvaeskylae Univ., Jyvaeskylae France 2FR BRC **CEN Bruyere-le-Chatel** 2FR CAD C.E.N. Cadarache 2FR FAR CEA Fontenay-aux-Roses, Seine **2FR GRE** Grenoble, Isere, (CEA and Univ.) 2FR PAR Univ. of Paris, (incl.Orsay), Paris **2FR SAC** C.E.N. Saclay Germany 2GERFRK J.W.Goethe Univ..Frankfurt 2GERGSI Gesellschaft fuer Schwerionenforschung, Darmstadt 2GERHAM Hamburg, Universitaet Kernforschungsanlage Juelich 2GERJUL Kernforschungszentrum, Karlsruhe 2GERKFK Univ. of Kiel, Kiel 2GERKIL Technische Universitaet Muenchen **2GERMUN** Phys. Techn. Bundesanst., Braunschweig **2GERPTB** 2GERZFK Zentralinst.f.Kernforschung, Rossendorf Greece CNRC Demokritos, Athens 2GRCATH Italy 2ITYBOL ENEA Centro Ricerche Energia di Bologna 2ITYCAT Univ. of Catania Padua, University and Lab. Nat. Legnaro 2ITYPAD Japan JAERI, Tokai 2JPNJAE Kyoto Univ., Kyoto 2JPNKTO Kyushu Univ., Dept.of Nucl.Eng., Fukuoka 2JPNKYU Osaka Univ., Osaka 2JPNOSA Tokyo Inst. of Technology, Tokyo 2JPNTIT Tohoku Univ., Sendai 2JPNTOH 2JPNTOK Tokyo Univ., Tokyo The Netherlands 2NEDGRN Groningen Netherland's Energy Research Foundation, Petten 2NEDRCN

Sweden

2SWDAE Studsvik Energiteknik AB

2SWDFOA Research Inst. for National Defence, Stockholm

Inst. foer Atomenergi, Kjeller

Switzerland

Norway 2NORKJL

2SWTETH Eidgenossische Technische Hochschule, Zuerich 2SWTPSI Paul Scherrer Inst., Villigen United Kingdom 2UK ALD Awre, Aldermaston, England **2UK DOU** Dounreay Experimental Reactor Establishment, England AERE, Harwell, Berks, England **2UK HAR** National Phys.Lab., Teddington, England **2UK NPL 2UK OXF** Univ. of Oxford, Oxford, England Area 3: Remaining countries outside other 3 areas Australia 3AULAML Univ. of Melbourne, Melbourne Australian Nucl. Sci. and Techn.Org., Lucas Heights, SW 3AULAUA 3AULCBR Australian National Univ., Canberra China **3CPRAEP** Inst. of Atomic Energy, Beijing 3CPRBJG Beijing Univ., Beijing 3CPRLNZ Lanzhou Univ.. Lanzhou Northwest Inst. of Nucl. Technology, Xian 3CPRNIX 3CPRNRS Inst.of Nucl.Research, Acad.Sinica, Shanghai Shanghai Univ. of Science and Technology 3CPRSST Tsinghua Univ., Beijing 3CPRTSI Croatia Inst.Rudjer Boskovic, Zagreb 3CRORBZ 3CROZAG Univ. of Zagreb, Zagreb Czechoslovakia 3CZRUJV Inst. of Nuclear Research, Rez i Prahy Hungary 3HUNDEB Inst.of Nuclear Research, ATOMKI, Debrecen Central Research Inst. for Physics, KFKI, Budapest 3HUNKFI 3HUNKOS Inst. for Experimental Physics, Kossuth U., Debrecen India 3INDBOS Bose Institute, Calcutta Muslim Univ., Aligarh 3INDMUA Saha Institute, Calcutta 3INDSAH Tata Institute, Bombay 3INDTAT Bhabha Atom.Res.Centre, Trombay 3INDTRM Israel

**3ISLNEG** 

3ISLWEI

Ben Gurion Univ. of the Negev, Beer-Sheva

Weizmann Inst., Rehovoth

Mexico

3MEXUMX Univ. Nacionale Autonoma de Mexico, Mexico City

New Zealand

3NZLNZH Inst.of Nuclear Sciences, Lower Hutt

Poland

3POLIPJ Soltan Inst.Probl.Jadr., Swierk+Warszawa

3POLWWA Warszawa, University

Romania

3RUMBUC Inst. de Fizica si Inginerie Nucleara, Bucharest

South Africa

3SAFPEL Atomic Energy Corp.of South Africa, Pelindaba

#### Area 4: Russian Federation

Armenia

4ARMJER Inst. Fiziki Armenian A.N., Jerevan

Belorus

4BLRIJE Inst. Yad. Energetiki A.N.Byeloruss.SSR, Minsk

Kazakhstan

4KASKAZ Inst. Yadernoi Fiziki, Alma-Ata

Latvia

4LATIFL Inst. Fiziki Latviyskoi A.N., Riga

Russia

4RUSEPA Experimental Physics Inst., Arzamas 4RUSFEI Fiziko-Energeticheskii Inst., Obninsk

4RUSFTI Fiz.-Tekhnicheskiy Inst.Ioffe, St.Petersburg+Gatchina

4RUSICP Inst. of Chemical Phys., Moscow

4RUSITE Inst.Teoret.+ Experiment. Fiziki, Moscow

4RUSJIA Inst. Yadernych Issledovaniy Russian Acad. Sci.

4RUSKUR Inst.At.En. I.V.Kurchatova, Moscow 4RUSLEB Fiz.Inst. Lebedev (FIAN), Moscow

4RUSLIN Leningrad Inst.Nucl.Phys., Russian Acad.Sci., Gatchina 4RUSMOS Moscow State Univ., Nuclear Physics Inst., Moscow

4RUSNIR NIIAR Dimitrovgrad

4RUSRI Khlopin Radiev.Inst., Leningrad

Ukraine

4UKRIJI Inst. Yadernykh Issledovaniy Acad. Sct. Ukraine, Kiev

4UKRKFT Kharkovskii Fiziko-Tekhnicheskii Inst., Kharkov

4UKRKGU Gosudarstvennyi Univ.(State Univ.), Kiev

International

4ZZZDUB Joint Inst.for Nucl.Res., Dubna

**Dictionary 4: Reference type**: used as the first subfield for the keyword REFERENCE, and, similarly, for MONIT-REF, and REL-REF.

В	Book
C	Conference
J	Journal
P	Progress report
R	Report other than progress report
S	Report containing conference proceedings
T	Thesis or dissertation
W	Private communication

**Dictionary 5: Journal codes**: used as the second subfield for the keyword REFERENCE, when the reference type is given as J; similarly, for MONIT-REF, and REL-REF. A subset containing some of the most frequently used codes is given here. The code may have an extension delimited by a slash; these extensions have the following meanings:

/A, /B,..., /G section or series
/L letters section
/S supplement

ACR Acta Crystallographica ADP Annalen der Physik AE Atomnaya Energiya

AEJ Journal of the Atomic Energy Society of Japan

AF Arkiv foer Fysik
AHP Acta Physica Hungarica
AJ Astrophysical Journal
AK Atomki Kozlemenyek
AKE Atomkernenergie

ANP Annalen der Physik (Leipzig)

ANS Transactions of the American Nuclear Society

AP Annals of Physics (New York)

APA Acta Physica Austriaca APP Acta Physica Polonica

ARI Applied Radiation and Isotopes AUJ Australian Journal of Physics

BAP Bulletin of the American Physical Society
BAS Bull.Russian Academy of Sciences - Physics

CHP Chinese Journal of Physics (Taiwan)

CJP Canadian Journal of Physics

CR Comptes Rendus

CZJ Czechoslovak Journal of Physics

DOK Doklady Akademii Nauk EPJ European Physics Journal

FIZ Fizika

HPA Helvetica Physica Acta IJP Indian Journal of Physics

INC Inorganic and Nuclear Chemistry Letters

ISP Israel J.of Physics

IZV Izv.Rossiiskoi Akademii Nauk,Ser.Fiz.

JAE Yadernaya Energetika

JEL Soviet Physics - JETP Letters

JET Soviet Physics - JETP

JIN Journal of Inorganic and Nuclear Chemistry

JNE Journal of Nuclear Energy

JP Jour. of Physics

JPJ Journal of the Physical Society of Japan

JPR Journal de Physique (Paris)
JRC J.of Radioanalytical Chemistry

JRN J.of Radioanalytical and Nuclear Chemistry

KFI KFKI Kozlemenyek NC Nuovo Cimento

NCL Lettere al Nuovo Cimento NCR Rivista del Nuovo Cimento NCS Nuovo Cimento, Suppl.

NIM Nuclear Instrum.and Methods in Physics Res.

NKA Nukleonika NP Nuclear Physics

NSE Nuclear Science and Engineering

NST J.of Nuclear Science and Technology, Tokyo

NWS Naturwissenschaften
PAN Physics of Atomic Nuclei
PCJ Journal of Physical Chemistry

PHE High Energy Physics and Nucl. Physics, Chinese ed.

PHY Physica (Utrecht)
PL Physics Letters

PNE Progress in Nuclear Energy

PPS Proceedings of the Physical Society (London)

PR Physical Review

PRL Physical Review Letters

PRS Proc. of the Royal Society (London)

PS Physica Scripta

PTE Pribory i Tekhnika Eksperimenta

RCA Radiochimica Acta

RJP Romanian Journal of Physics RRL Radiochem.and Radioanal.Letters RRP Revue Roumaine de Physique

SJA Soviet Atomic Energy

SJPN Soviet Journal of Particles and Nuclei

SPC Soviet Physics-Cristallography

SPD	Soviet Physics-Doklady
UFZ	Ukrainskii Fizichnii Zhurnal
UPJ	Ukrainian Physics Journal

YF Yadernaya Fizika

YK Vop. At.Nauki i Tekhn.,Ser.Yadernye Konstanty ZEP Zhurnal Eksper. i Teoret. Fiz., Pisma v Redakt. ZET Zhurnal Eksperimental'noi i Teoret. Fiziki

ZP Zeitschrift fuer Physik

**Dictionary 7: Books and Conferences**: used as the second subfield for the keyword REFERENCE, when the reference type is given as B or C, and similarly, for MONIT-REF, and REL-REF. A subset containing some of the most frequently used codes is given here.

#### **Books**

ACT.EL Actinide Elements

EXP.NUC.P. Experimental Nuclear Physics

FAST N.PH. Fast Neutron Physics

NB.GS.COMP Noble Gas Compounds, Chicago Press 1963

NEJTRONFIZ Neitronnaya Fizika, Moskva 1961

PR.NUC.EN. Progress in Nucl.Energy

RCS Radiochemical Studies, Fission Products SPN Sov.Progr.in Neutr.Phys.,New York 1961

TRANSU.EL. Transuranium Elements

#### Conferences

55GENEVA 1st Conf. on Peaceful Uses Atomic Energy, Geneva 1955 55MOSCOW USSR Conf. Peaceful Uses of Atomic Energy, Moscow 1955

56KIEV Kiev Conf., Kiev 1956

58GENEVA 2nd Conf. on Peaceful Uses Atomic Energy, Geneva 1958

58PARIS Nuclear Physics Congress, Paris 1958

59CALCUTTA Low Energy Nuclear Physics Symp., Calcutta 1959

59LONDON Conf.Nuclear Forces and Few-Nucleon Problem, London 1959 60BASEL Conf. on Polarization Phenom. in Nuclear Reactions, Basel 1960

60VIENNA Pile Neutron Research Symp., Vienna 1960 60WIEN Neutron Inelastic Scattering Symp., Vienna 1960

61BOMBAY Nuclear Physics Symp., Bombay 1961

61BRUSSELS Neutron Time-of-Flight Colloquium, Brussels 1961

61DUBNA Slow Neutron Physics Conf., Dubna 1961

61MANCH Rutherford Conf., Manchester 1961

61RPI Neutron Physics Symp., Rensselaer Polytech 1961 61SACLAY Time of Flight Methods Conf., Saclay 1961

62PADUA Nucl. Reaction Mechanisms Conf., Padua 1962

63BOMBAY Nuclear and Solid State Physics Symp., Bombay 1963

63KRLSRH Neutron Physics Conf., Karlsruhe 1963

64BOMBAY Neutron Inelastic Scattering Symp., Bombay 1964

64GENEVA 3rd Conf. on Peaceful Uses Atomic Energy, Geneva 1964

64PARIS Nuclear Physics Congress, Paris 1964

65CALCUTTA Nuclear and Solid State Phys.Symp., Calcutta 1965

65KRLSRH Pulsed Neutron Symp., Karlsruhe 1965

65SALZBURG Physics and Chemistry of Fission Conf., Salzburg 1965 66BOMBAY Nuclear and Solid State Physics Symp., Bombay 1966

66GATLNBG Int. Conf. on Nuclear Physics, Gatlinburg, 1966
 66MOSCOW Nuclear Spectroscopy Conf., Moscow 1966
 66PARIS Nuclear Data For Reactors Conf., Paris 1966

66WASH Neutron Cross-Section Technology Conf., Washington 1966

67BRELA Light Nuclei Symp., Brela 1967

67JUELICH Neutron Physics at Reactors Conf., Juelich 1967 67KARLSR Symp. on Fast Reactor Physics, Karlsruhe 1967 68BOMBAY Nuclear and Solid State Physics Symp., Bombay 1968

68COPENHGN Neutron Inelastic Scattering Symp., Copenhagen 1968
68MADRAS Nuclear and Solid State Physics Symp., Madras 1968

68WASH Nuclear Cross-Sections & Technology Conf., Washington 1968

69ROORKEE Nuclear and Solid State Physics Symp., Roorkee 1969 69VIENNA Physics and Chemistry of Fission Symp., Vienna 1969

70ANL Neutron Standards Symp., Argonne 1970

70HELSINKI Nuclear Data for Reactors Conf., Helsinki 1970 70MADISON Polarization Phenomena Conf., Madison 1970

70MADURAI Nuclear and Solid State Physics Symp., Madurai 1970

71KIEV Neutron Physics Conf., Kiev 1971

71KNOX Conf. Neutron Cross Sections & Techology, Knoxville 1971

72BOMBAY Nuclear and Solid State Physics Symp, Bombay 1972 72GRENOBLE Neutron Inelastic Scattering Symp., Grenoble 1972

72KIEV Nuclear Spectroscopy Conf, Kiev 1972

73BANGLO Nuclear and Solid State Physics Symp., Bangalore, 1973

73KIEV Conf. on Neutron Physics, Kiev 1973 73MUNICH Conf. on Nuclear Physics, Munich 1973

73PACIFI Conf. on Photonuclear Reactions, Pacific Grove 1973
 73PARIS Applications of Nuclear Data Symp., Paris 1973
 74BOMBAY Nuclear and Solid State Physics Symp., Bombay 1974

74PETTEN Symp. on Neutron Capture Gamma Ray Spectroscopy, Petten 1974

75CALCUTTA Nuclear and Solid State Physics Symp., Calcutta, 1975

75KIEV Conf. on Neutron Phys., Kiev 1975

75WASH Conf. on Nuclear Cross Sections and Technology, Washington 1975

75ZURICH Symp. on Polarization Phenomena, Zuerich 1975

76AHMEDABA Nuclear Physics & Solid State Physics Symp., Ahmedabad,1976 76LOWELL Conf. on Interaction of Neutrons with Nuclei, Lowell 1976

77BNL Symp. on Neutron Cross Sections at 10 - 40 Mev, Brookhaven 1977

77KIEV Conf. on Neutron Physics, Kiev 1977

77NBS Symp.on Neutron Standards, Gaithersburg 1977 77VIENNA Symp. on Neutron Inelastic Scattering, Vienna 1977

78BNL Symp. on Neutron Capture Gamma Ray Spectroscopy, Brookhaven

1978

78BOMBAY
Nuclear Physics and Solid State Physics Symp., Bombay 1978
Conf. on Neutron Physics and Nuclear Data, Harwell 1978
Symp. on Physics and Chemistry of Fission, Juelich 1979

79KNOX Conf. on Nuclear Cross Sections fro Technology, Knoxville 1979 79MADRAS Nuclear Physics and Solid State Physics Symp., Madras 1979

79SMOLENIC Symp. on Neutron Induced Reactions, Smolenice 1979

80BERKELEY Conf. on Nuclear Physics, Berkeley 1980

80BNL Symp. on Neutron Cross Sections at 10-50 MeV, Brookhaven 1980

80KIEV	All-Union Conf. on Neutron Physics, Kiev 1980
80SANTA FE	Symp. on Polarization Phenomena in Nuclear Physics, Santa Fe 1980
81ANL	Neutron Scattering Conf., Argonne 1981
81BOMBAY	Nuclear Physics and Solid State Physics .Symp., Bombay 1981
81GRENOB	Symp. on Neutron Capture Gamma-Ray Spectroscopy, Grenoble 1981
82ANTWER	Conf. on Nuclear Data for Science and Technology, Antwerp 1982
82SMOLEN	Conf. on Neutron Induced Reactions, Smolenice 1982
83KIEV	All-Union Conf. on Neutron Physics, Kiev 1983
83MYSORE	Nuclear Physics and Solid State Physics Symp., Mysore 1983
84GAUSSIG	Symp. on Nuclear Physics, Gaussig 1984
84KNOX	Symp. on Capture Gamma Ray Spectroscopy, Knoxville 1984
85JUELIC	Conf. on Neutron Scattering in the Nineties, Juelich 1985
85SANTA	Conf.on Nuclesar Data for Basic and Applied Science, Santa Fe 1985
86DUBROV	Conf. on Fast Neutron Phys., Dubrovnik 1986
86HARROG	Nuclear Physics Conf., Harrogate 1986
87KIEV	Conf. on Neutron Physics, Kiev 1987
88BOMBAY	Nuclear Physics Symp., Bombay 1988
88MITO	Conf. on Nuclear Data for Science and Technology, Mito 1988
89LENING	50th Anniversary of Nuclear Fission, Leningrad 1989
89WASH	50 Years of Nuclear Fission, Washington D.C. 1989
91BEIJIN	Symp. on Fast Neutron Physics, Beijing 1991
91JUELIC	Conf. on Nuclear Data for Science and Technology, Juelich 1991
92BOMBAY	Nuclear Physics Symp., Bombay 1992
94GATLIN	Nuclear Data for Science & Technology, Gatlinburg 1994
96BUDA	Symp. on Capture Gamma Ray Spectroscopy, Budapest, 1996
96NOTRED	Nuclei in the Cosmos IV, Notre Dame, IN, 1996
97TRIEST	Nuclear Data for Science & Technology, Trieste, Italy, 1997
98VOLOS Nucle	i in the Cosmos V, Volos, Greece, 1998

# **Dictionary 15: History codes**:: used with the keyword HISTORY.

C	Complied at the data center
D	Entry or subentry deleted
E	Transmitted to other data centers
L	Entered into data library
R	Data received at the data center
T	Converted from previous compilation
U	Unimportant alterations

Important alterations

A

### **Dictionary 16: Status codes**: used with the keyword STATUS.

**APRVD** Approved by author COREL Data correlated with another data set **CPX** Data taken from data file of McGowan, et al. **CURVE** Data read from a curve Dependent data **DEP** Original reference not checked NCHKD Data converted from NEUDADA file **NDD OUTDT** Normalization out-of-date **PRELM** Preliminary data RIDER Data converted from file of B.F. Rider RNORM Data renormalized by other than author Data converted from SCISRS file **SCSRS** Data superseded SPSDD

TABLE Data received by center in tabular form

UNOBT Data unobtainable from author

### **Dictionary 17: Related Reference codes**: used with the keyword REL-REF.

A Reference with which data agree
C Critical remarks
D Reference with which data disagree
E Reference used in the evaluation
N R Reference from which data were used

### **Dictionary 18: Facility codes**: used with the keyword FACILITY.

ACCEL Accelerator BETAT Betatron

CCW Cockcroft-Walton accelerator

CHOPF Fast chopper CHOPS Slow chopper CYCLO Cyclotron

CYCTM Tandem cyclotrons

CYGFF Cyclograaff DYNAM Dynamitron

ESTRG Electron storage ring

ICTR Insulated core transformer accelerator

ISOCY Isochronous cyclotron
LINAC Linear accelerator
MESON Meson facility
MICRT Microtron

OLMS On-line mass separator

OSCIP Pile oscillator REAC Reactor

SELVE Velocity selector SPECC Crystal spectrometer

SPECD Double mass spectrometer

SPECM Mass spectrometer

SYNCH Synchrotron SYNCY Synchrocyclotron VDG Van de Graaff

VDGT Tandem Van de Graaff

### **Dictionary 19: Incident Source codes**: used with the keyword INC-SOURCE.

A-BE Alpha-Beryllium
ARAD Annihilation radiation
ATOMI Atomic beam source
BRST Bremsstrahlung

CF252 Spontaneous fission of 252Cf CM244 Spontaneous fission of 244Cm CM246 Spontaneous fission of 246Cm CM248 Spontaneous fission of 248Cm

COMPT Compton scattering D-BE Deuteron-Beryllium

D-C12 Deuteron-12C D-C14 Deuteron-14C

D-D Deuteron-Deuterium
D-LI Deuteron-Lithium
D-LI7 Deuteron-7Li
D-N15 Deuteron-15N
D-T Deuteron-Tritium
EVAP Evaporation neutrons
EXPLO Nuclear explosive device

HARD Hardened

KINDT Kinematically determined

LAMB Lamb-shift source LASER Laser scattering

MPH Monoenergetic photons
P-BE Proton-Beryllium
P-D Proton-Deuterium

P-LI7 Proton-7Li P-T Proton-Tritium PHOTO Photo-neutron

POLIS Polarized ion source POLNS Polarized neutron source

POLTR Polarized target

PU240 Spont.fission of 240Pu

OMPH Quasi-monoenergetic photons

REAC Reactor
SPALL Spallation
TAGD Electron tagged
THCOL Thermal column

THRDT Determined by threshold technique

VPH Virtual photons

### **Dictionary 20: Additional Result Codes**: used with the keyword ADD-RES.

A-DIS Mass distribution

AMFF Angular momentum of fission fragments

ANGD Angular distribution

COMP Comparison with calculated values DECAY Decay properties investigated

E-DIS Energy distribution
G-SPC Gamma spectra
LD Level density
N-SPEC Neutron spectra
P-SPEC Proton spectra

POT Parameters of nuclear potential RANGE Range of recoils measured

RECIP Reciprocal data

STRUC Nuclear structure data

THEO Theory

TRCS Total reaction cross section TTY-C Calculated thick target yield

Z-DIS Charge distribution

### **Dictionary 21: Method Codes**: used with the keyword METHOD.

ABSFY Absolute fission yield measurement

ACTIV Activation

AMS Accelerator mass spectrometry
ASEP Separation by mass separator

ASSOP Associated particle
BCINT Beam current integrated
BGCT β-? coincidence technique

BSPEC ß-ray spectrometry

BURN Burn-up

CADMB Cadmium bath
CHRFL Christiansen filter
CHSEP Chemical separation

COINC Coincidence
DIFFR Diffraction
DSCAT Double scattering

EDE Particle identification by 'E/ΔE' measurement

EDEG Energy degradation by foils
EXTB Irradiation with external beam
FISCT Absolute fission counting
FLUX Neutron flux monitoring
FPGAM Direct ?-ray spectrometry

GSPEC  $\gamma$ - ray spectrometry

HADT Heavy atom difference technique

HATOM Hot atom method HEJET Collection by He jet

INTB Irradiation with internal beam

JET Collection by gas jet
LRASY Left-right asymmetry
MAGFR Magnetic field rotation

MANGB Manganese bath
MASSP Mass spectrometry
MOMIX Mixed monitor

MOSEP Separate monitor foil
OLMS On-line mass separation
PHD Pulse-height discrimination

PLSED Pulse die-away

PSD Pulse-shape discrimination RCHEM Radiochemical separation REAC Reactivity measurement REC Collection of recoils

REFL Total reflection from mirrors

RELFY Relative fission yield measurement

RVAL R-value measurement

SFLIP Spin flip

SHELT Shell transmission
SITA Single target irradiation
SLODT Slowing-down time
STATD Statistically determined

STTA TOF Stacked target irradiation Time-of-flight

### **Dictionary 22: Detector Codes**: used with the keyword DETECTOR.

BF3 BF3 neutron detector

BGO Bismuth-germanate crystal detector

BPAIR Electron-pair spectrometer

CEREN Cerenkov detector

COIN Coincidence counter arrangement

CSICR Cesium-Iodide crystal

D4PI 4p detector FISCH Fission chamber

GE-IN Germanium intrinsic detector

GELI Ge(Li) detector

GEMUC Geiger-Mueller counter

GLASD Glass detector HE3SP 3He spectrometer

HORBU Hornyak button detector

HPGE Hyperpure Germanium detector

IOCH Ionization chamber LONGC Long counter

MAGSP Magnetic spectrometer
MOXR Moxon-Rae detector
MTANK Moderating tank detector

MWPC Position sensitive multi-wire proportional counter

NAICR NaI(Tl) crystal
PLATE Nuclear plates
PROPC Proportional counter

PSSCN Position sensitive scintillator

PSSSD Position sensitive solid state detector

SCIN Scintillation detector

SILI Si(Li) detector SOLST Solid-state detector STANK Scintillator tank

SWPC Position sensitive single-wire proportional counter

TELES Counter telescope
THRES Threshold detector
TRD Track detector

### **Dictionary 23: Analysis Codes**: used under the keyword ANALYSIS.

4PI1A 4p times differential cross section at one angle

AREA Area analysis

CORAB Correction for isotopic abundance

DECAY Decay curve analysis
DIFFR Difference spectrum
DTBAL Detailed balance

INTAD Integration of angular distribution INTED Integration of energy distribution

LEAST Least-structure method
MLA Multilevel analysis
PHDIF Photon difference
PLA Penfold-Leiss method
REDUC Reduction method
REGUL Regularization method
RFN R-function formalism

SHAPE Shape analysis
SLA Single level analysis
THIES Thies's method

UNFLD Unfolding procedure WSP Woods-Saxon potential

**Dictionary 24: Data Headings**: used at the beginning of the COMMON and DATA fields to indicate the significance of the variable given; also used under the keywords ASSUMED, MONITOR, HALF-LIFE, MISC, and ERR-ANALYS as links to the data field.

The codes given in this dictionary may be followed by one of the following suffixes.

-1, -2, etc. 1<sup>st</sup>, 2<sup>nd</sup>, etc., value, when more than one defined

-APRX value is approximate

-CM value is in center-of-mass (quantities without this suffix are in the laboratory

system

-DN value for denominator of a reaction ratio

-ERR uncertainty on value
-MIN minimum value
-MAX maximum value
-MEAN mean value

-NM value for numerator of a reaction ratio -NRM value at which data is normalized

-RSL resolution of value

ANAL-STEP Analysis energy step

ANG Angle

ASSUM Assumed value, defined under ASSUMED

COS Cosine of angle

DATA Value of quantity Specified under REACTION

DECAY-FLAG Decay flag. link to information under DECAY-DATA

E Energy of outgoing particle

E-DGD Degradation in secondary particle energy vs. incident energy

E-EXC Excitation energy

E-GAIN Gain in secondary particle energy vs. incident energy

E-LVL Level energy

E-LVL-FIN Final level of ? transition
E-LVL-INI Initial level of ? transition
ELEMENT Atomic number of element
EMS Effective mass squared
EN Energy of incident projectile

EN-DUMMY Dummy incident projectile energy, for broad spectrum

EN-RES Resonance energy

EN-RSL-FW Incident projectile energy resolution (FWHM)
EN-RSL-HW Incident projectile energy resolution (?? FWHM)
ERR Systematic uncertainty, defined under ERR-ANALYS

ERR-S Statistical uncertainty (1 s) ERR-T Total uncertainty (1 s)

FLAG Flag, link to information under FLAG

HL Half-life of nuclide specified ISOMER Isomeric state for nuclide given

KT Spectrum temperature

LVL-FLAG Level flag, link to information under LEVEL-PROP

LVL-NUMB Level number

MASS Atomic mass of nuclide

MASS-RATIO Ratio of atomic masses of fission fragments

MISC Miscellaneous information, defined under MISC-COL

MOM Linear momentum of incident projectile

MOM-SEC Linear momentum of outgoing particle MOMENTUM L Angular momentum (*l*) of resonance

MONIT Normalization value, for reaction given under MONITOR MSS-T Transverse mass of outgoing projectile (relativistic data)

MSS-TK Transverse mass minus rest mass of outgoing projectile (relativistic data)

MU-ADLER  $\mu$  (for Adler-Adler resonance parameters)

N-OUT Number of emitted neutrons, for variable number of nucleons in reaction

NUMBER Fitting coefficient number

P-OUT Number of emitted protons, for variable number of nucleons in reaction

PARITY Parity (p) of resonance POL-BM Beam polarization POL-TR Target polarization

POLAR Polarity Q-VAL Q-value

RAP Rapidity (relativistic data, function of (energy+mom(?))/(energy-mom(?))

RAP-PS Pseudo rapidity (relativistic data, function of (mon+mom(?))/(mon-mom(?))/(m

mom(?))

SPIN J Spin (J) of resonance STAT-W G Statistical-weight factor (g)

TEMP Sample temperature
THICKNESS Sample thickness

# **Dictionary 30: Process Codes**: used in REACTION subfield 3, and simarly under ASSUMED and MONITOR.

ABS Absorption
EL Elastic scattering

F Fission

INL Inelastic scattering

NON Nonelastic (= total minus elastic)

PAI Pair production (for photonuclear reactions)

SCT Total scattering (elastic + inelastic)

THS Thermal neutron scattering

TOT Total

X Process unspecified

XN Variable number of emitted neutrons YP Variable number of emitted protons

**Dictionary 33: Particle Codes**: used in REACTION quantity subfields 2, 3, 7, and simarly under ASSUMED and MONITOR. Also used under the keywords DECAY-DATA, DECAY-MON, PART-DET and RAD-DET, and as the second field under the keywords EN-SEC, EMS-SEC, and MOM-SEC.

- (no outgoing particles) A a particles Annihilation radiation AR В Decay β B+Decay β+ B-Decay β-D Deuterons DG Decay y Delayed neutrons DN Е Electrons EC Electron capture FF Fission fragments G  $^{\gamma}_{^{3}\text{He}}$ HE3 <sup>6</sup>He HE6 HF Heavy fragment Internal-conversion electrons **ICE** LCP Light charged particle (Z<7) Light fragment LF N **Neutrons** P **Protons** PΙ  $\pi$ , unspecified
- PIN π-PIP  $\pi$ + PN

0

- Prompt neutrons Recoil nucleus RCL RSD Residual nucleus
- SF Fragments from spontaneous fission
- T **Tritons** XR X-rays

**Dictionary 34: Modifier Codes**: used in REACTION the 4<sup>th</sup> quantity subfield (REACTION SF8), and similarly, under ASSUMED and MONITOR.

- (A) uncertain if corrected for natural isotopic abundance
- 1K2 form:  $k^2 d\sigma/d\Omega = \Sigma (a(L)*p(L))$
- 2AG times 2 \* isotopic abundance and statistical weight factor
- 2G times 2 \* staistical weight factor
- 2L2 form:  $d\sigma/d\Omega = 1/2 \Sigma (2L+1)*a(L)*p(L)$
- 2MT times 2p \* transverse secondary mass
- 2PT times 2p\* transverse secondary momentum
- 4AG times 4 \* isotopic abundance and statistical weight factor
- 4PI times  $4\pi$
- A times natural isotopic abundance
- AA Adler-Adler formalism
- AG times isotopic abundance and statistical weight factor
- AL1 Associated Legendre polynomials of the first kind
- ANA analyzing power
- ASY asymmetry of polarization of outgoing particles
- AV average
- AYY spin-correlation function, spins normal to scattering plane
- BRA Bremsstrahlung spectrum average
- BRS average over part of Bremsstrahlung spectrum
- COS Cosine coefficients
- CS2 form:  $a_0 + a_1 * \sin^2 + a_2 * \sin^2 * \cos + a_3 * \sin^2 * \cos^2$
- EPI epi-thermal neutron spectrum average
- FCT times a factor (see text)
- FIS fission spectrum average
- FST fast reactor neutron spectrum average
- G times statistical weight factor
- L4P form:  $4\pi \, ds/d\Omega = \sum (2L+1)*a(L)*p(L)$
- LEG Legendre coefficients
- LIM given for a limited energy range
- MSC approximate definition only (see text)
- MXW Maxwellian average
- PP Incident projectile parallel/perpendicular to reaction plane
- RAT ratio
- RAW raw data (see text)
- REL relative data
- RES at peak of resonance
- RM Reich-Moore formalism
- RMT R-matrix formalism
- RNV non-1/v part
- RS times  $4\pi/\sigma$
- RS0  $(d\sigma/d\Omega)/(d\sigma/d\Omega \text{ at } 0^{\circ}) = \Sigma \text{ a}(L)*p(L)$
- RSD relative to 90° data
- RSL form:  $(4p/\sigma)*(d\sigma/d\Omega) = \Sigma (2L+1)*a(L)*p(L)$
- RTE times square-root(E)
- RTH relative to Rutherford scattering
- RV 1/v part only

S0 times total peak cross section

S2T form:  $d\sigma/d\Omega = a_0 + a_1 * \sin^2(T) + a_2 * \sin^2(2*T)$ 

SN2 sum in the power of sin<sup>2</sup>

SPA spectrum average SQ quantity squared

SS spin-spin SUM sum

TT measured for thick target

VGT Vogt formalism

# **Dictionary 35: Data Type Codes**: used in REACTION subfield 9.

CALC Calculated data
DERIV Derived data
EVAL Evaluated data
EXP Experimental data
RECOM Recommended data

**Dictionary 36: Quantity Codes**: used for quantity (REACTION subfields 5-7), and simarlarly under ASSUMED and MONITOR. They may be combined with modifer codes from Dictionary 34 to form the complete quantity string. The code \* in the 3<sup>rd</sup> field (SF7) signifies that any particle code from Dictionary 33 given in place of the character.

The following branch codes may appear at the beginning of the string:

CUM cumulative

(CUM) uncertain if reaction is cumulative
 M+ including decay from metastable state
 M- excluding decay from metastable state

(M) uncertain if decay from metastable state included.

SEQ given for reaction sequence specified

UND the reaction is undefined, only the sum of outgoing nucleons is known.

(DEF) Compiler is uncertain whether the reaction is defined.

,AG,,AA Adler-Adler symmetry coefficient ,AH,,AA Adler-Adler asymmetry coefficient

,AKE Average kinetic energy of outgoing particle

,AKE/DA,\* Avgerage kinetic energy of fission fragment at given angle

,ALF Capture-to-fission cross section ratio

,AMP Scattering amplitude

,AP,\* Most probable mass of fission products
,AP,\* Most probable mass of fragment specified

,ARE Resonance area ,COR Angular correlation

,COR,\*/\* Angular correlation between particles specified ,COR,\*/\*/\* Angular correlation between particles specified

,D Average level spacing

,DA Differential cross section with respect to angle

,DA,\* Differential cross section with respect to angle for particle specified

,DA/DA Double differential cross section  $d^2\sigma/d\Omega/d\Omega$  ,DA/DA,\*/\* Double diff. cross section  $d^2\sigma/d\Omega(*1)/d\Omega(*2)$ 

,DA/DA/DE Triple diff.cross section  $d^3\sigma/dA/dO/dE$ 

,DA/DA/DE,\*/\*/\* Triple diff.cross section  $d^3\sigma/d\Omega(*1)/dO(*2)/dE(*3)$ 

,DA/DE Double diff.cross section  $d^2\sigma/d\Omega/dE$ 

,DA/DE,\* Double diff.cross section  $d^2\sigma/d\Omega/dE$  of particle specified ,DA/DE/DE,\*/\*/\* Triple diff.cross section  $d^3\sigma/d\Omega(*1)/dE(*2)/dE(*3)$ 

,DA/KE,\* Kinetic energy of fission fragment specified with respect to angle ,DA/TYA,P Differential cross section with respect to Treiman-Yang angle

,DE Energy spectrum of outgoing particles ,DE,\* Energy spectrum of particle specified

,ECO Energy correlation

,EMC Effective mass correlation

,EN Resonance energy ,ETA Neutron yield (η)

,ETA/NU n / v

,FM/DA Angular distribution, of 1st kind

,FM2/DA Spin-polarization probability of 1st kind ,INT Cross-section integral over incident energy

,J Spin J

,KE,\* Kinetic energy of fission fragments specified

,KER Kerma factor ,L Momentum l

,LDP Level density parameter
,MCO Linear momentum correlation
,MLT Multiplicity of outgoing particle
,MLT,\* Multiplicity of particle specified

,NU Total neutron yield ( $\nu$ )

PHS Relative phase

,PN Delayed neutron emission probability

,POL Spin-polarization probability

,POL,\* Spin-polarization probability of particle specified

,POL/DA Spin-polarization probability  $d\sigma/d\Omega$ 

,POL/DA,\* Diff. spin-polarization probability  $d\sigma/d\Omega$  of particle specified

,PTY Parity

,PY Product yield ,RAD Scattering radius ,RI Resonance integral ,SCO Spin-cut-off factor

,SGV Reaction rate (s\*velocity)

,SIG Cross section

,SIG,\* Cross section for production of particle specified

,SIG/RAT Cross section ratio

,SIG/TMP Temperature-dependent cross section

,SPC Gamma spectrum

,SPC/DA Gamma spectrum as function of angle

,STF Strength function

,SWG Statistical weight factor g ,TEM Nuclear temperature

,TTT Thick-target yield per unit time

,TTT/DA Thick-target yield per unit time  $dY/d\Omega$ 

,TTY Thick-target yield

,TTY/DA Differential thick target yield  $dY/d\Omega$ ,TTY/DA/DE Differential thick target yield  $dY/d\Omega/dE$ ,TTY/DE Differential thick target yield dY/dE

,WID Resonance width,  $\Gamma$  ,WID/RED Reduced width,  $\Gamma_0$ 

,ZP Most probable charge of fission products

1,WID Resonance width for channel 1

2.DE Energy spectrum of 2nd secondary particle

2,WID Resonance width for channel 2
3,WID Resonance width for channel 3
4,WID Resonance width for channel 4
BA,AMP Bound-atom scattering amplitude

BA,SIG Bound-atom cross section

BA/COH,AMP Bound-atom coherent scattering amplitude BA/PAR,AMP Partial bound-atom scattering amplitude

BIN,AKE,\* Average kinetic energy of fission fragment specified

BIN,AP,\* Most prob. mass of fission fragment specified in binary fission

BIN,SIG Binary fission cross section

BIN/TER,DA/RAT,\* Binary/ternary differential dist.  $d\sigma/d\Omega$  of fission fragment specified

BIN/TER,SIG/RAT Binary/ternary cross section ratio CHG,FY Total element yield of fission products

CHG,FY/DE Total element fission yield, differential dY/d(fragment energy)

CHN,FY Total chain yield of fission products

CHN,FY/DE Total chain fission yield, differential dY/d(fragment energy) CN,DA Differential cross section  $d\sigma/d\Omega$ , compound nucleus contribution

CN,FY Fission-product yield, compound nucleus contribution

CN,NU ?v, compound nucleus contribution

CN,PY Product yield, compound nucleus contribution
CN,SIG Cross section, compound nucleus contribution
CN/PAR,SIG Partial cross section, compound nucleus contribution

COH, AMP Coherent scattering amplitude

COH,SIG Coherent cross section

CUM,FY Cumulative fission-product yield

CUM,FY/RAT Cummulative fission-product yield isomeric ratio CUM/TER,FY Cumulative fission product yield for ternary fission DI,DA Differential c/s  $d\sigma/d\Omega$ , direct interaction contribution DI,DA/DE Double diff. c/s  $d^2\sigma/d\Omega/dE$ , direct interaction contribution

DI,SIG Cross section, direct interaction contribution

DI/PAR,DA Partial diff. c/s  $d\sigma/d\Omega$ , direct interaction contribution

DI/PAR,DA/DE Partial double diff. c/s d2/dA/dE, direct interaction contribution

DI/PAR,SIG Partial cross section, direct interaction contribution DL,AKE,\* Average kinetic energy of delayed particle specified DL,DE,\* Delayed energy spectrum of particle specified

DL,NU Delayed neutron yield

DL,SIG,\* Delayed emission cross section of particle specified

DL.SPC Intensity of delayed gammas

DL/PAR,AKE,\* Average kinetic energy for specified delayed particle group

DL/PAR,DE,\* Energy spectrum for specific delayed particle group

DL/PAR,NU Partial yield of delayed neutrons

DL/PAR,SIG,\* Partial delayed emission cross section for particle specified

EM,DA Particle emission angular distribution

EM,DA/DE Double differential emission cross section,  $d\sigma/d\Omega/dE$ 

EM,DE Particle emission energy spectrum

EM,SIG Emission cross section

EM/PAR,DA Particle emission partial differential cross section,  $d\sigma/d\Omega$ 

EM/PAR,SIG Partial emission cross section

EP.DA Partial differential cross section  $d\sigma/d\Omega$  for electric polarity

EP,SIG Cross section for electric polarity

EP/PAR,INT Cross section integral over incident energy for electric polarity

EP/PAR,SIG Partial cross section for electric polarity

FA,SIG Free-atom cross section

FA/COH,SIG Free-atom coherent scattering cross section FA/INC,SIG Free-atom incoherent scattering cross section

FA/PAR,AMP Partial free-atom scattering amplitude HEN,SIG 'High-energy' component of cross section

INC,AMP Incoherent scattering amplitude INC,SIG Incoherent scattering cross section

IND,FY Independent fission yield

IND,FY,\* Independent yield of particle specified from prompt fission prod. IND,FY/DE Differential independent fission yield dY/d(fragment energy)

IND,FY/RA Independent fission yield ratio

IND/TER,FY Independent fission yield for ternary fission LEN,SIG 'Low-energy' component of cross section MP,SIG Cross section for magnetic polarity given

PAR, ARE Partial resonance area

PAR,COR Partial reaction, angular correlation PAR,DA Partial differential cross section,  $d\sigma/d\Omega$ 

PAR,DA,\* Partial differential cross section,  $d\sigma/d\Omega$ , of particle specified

PAR, DA/DA Partial double differential cross section  $d^2\sigma/d\Omega/d\Omega$ 

PAR,DA/DA,\*/\* Partial double differential cross section  $d^2\sigma/d\Omega(*1)/d\Omega(*2)$ PAR,DA/DA/DE,\*/\*/\* Partial triple differential cross section  $d^3\sigma/d\Omega(*1)/d\Omega(*2)/dE(*3)$ 

PAR,DA/DE Partial double differential cross section  $d\sigma/d\Omega$ 

PAR,FM/DA Partial differential cross section,  $d\sigma/d\Omega$ , for polynomial of 1st kind PAR,INT/DA,\* Integral over incident en. of partial diff. c/s,  $d\sigma/d\Omega$ , of particle

specified

PAR,MLT,\* Partial multiplicity of particle specified

PAR,NU Partial yield of neutrons v

PAR,POL/DA Differential spin-polarization probability for partial reaction

PAR,SIG Partial cross section

PAR,SIG,\* Partial cross section for particle specified

PAR,STF Partial strength function PAR,TTY Partial thick target yield

PAR,TTY,\* Partial thick target yield for particle specified

PAR, WID Partial width

POT,RAD Potential scattering radius

POT,SIG Potential scattering cross section

PR,AKE,N Average kinetic energy of prompt neutrons PR,COR,N/N Angular correlation of prompt neutrons

PR,COR/DE,N/FF Angle-energy correlation of prompt neutrons with fission fragments

PR,DA,N Differential cross section,  $d\sigma/d\Omega$  of prompt neutrons

PR,DA/DE,N Double differential cross section of prompt neutrons,  $d2\sigma/d\Omega/dE$ 

PR,DE,N Energy spectrum of prompt fission neutrons

PR,NU Prompt neutron yield (v)
PR,SIG Prompt cross section
PR SPC Intensity of prompt common

PR,SPC Intensity of prompt gammas  $\bar{p}$ PR/PAR,NU Partial prompt neutron yield ( $\bar{v}$ )

PR/TER,DA,N Ang.dist.of prompt neutrons from ternary fission

PR/TER,NU Prompt v for ternary fission

PR/TER,NU/DE,A Prompt v for ternary fission as a function of alpha energy

PR/TER,SPC Prompt gamma spectrum from ternary fission PRE,AKE,\* Average kinetic energy of fragment specified

PRE,AP,\* Most probable mass, pre-neutron-emission, of fragment specified PRE,DA,\* Differential cross section,  $d\sigma/d\Omega$ , of primary fragments specified PRE,DA/KE,\* Kinetic energy distribribution,  $d\sigma/d\Omega$ , of primary fragment specified

PRE,DE,\* Energy spectrum of primary fragments specified

PRE,FY Primary fission yield

PRE,FY/DE Primary fission yield dY/d(kinetic energy)
PRE,KE,\* Kinetic energy of primary fragments specified

PRE/BIN,FY Primary fission yield, binary fission PRE/TER,FY Primary fission yield, ternary fission

SEC,AKE,FF Average kinetic energy of post-neutron-emission fragment SEC,AP,\* Most probable mass of post-neutron-emission fragment specified

SEC,FY Post-neutron-emission fission yield SEC/CHN,FY Pre-delayed-neutron chain yield

SEC/CHN,FY/DE Pre-delayed-neutron chain yield dY/d(kinetic energy)
TER,AKE,\* Average kinetic energy of particle specified, ternary fission

TER,AP Most probable mass of fragment, ternary fission TER,AP,\* Most prob. mass of ternary fission fragment specified

TER,COR,\*/\* Angular correlation of particle \*1 & particle \*2, ternary fission

TER,DA,\* Differential cross section,  $d\sigma/d\Omega$ , of particle specified, ternary

fission

TER,DA/DE,\* Double-differential cross sect.  $d^2\sigma/d\Omega/dE$  of particle spec., ternary

fission

TER,DA/KE,\* Kinetic energy distribution,  $dE_{kin}/d\Omega$ , of particle specified, ternary

fission

TER,DE,\* Energy spectrum of particle specified, ternary fission

TER,FY Fission yield, ternary fission

TER,FY,\* Fission yield of fragment specified, ternary fission

TER,SIG Cross section, ternary fission

TER,SIG,\* Cross section of particle specified, ternary fission TER,ZP Most probable charge of fragment, ternary fission

TER/BIN,SIG/RAT Ternary/binary fission cross section ratio

#### **Dictionary 37: Result Codes**: used with the keyword RESULT.

CAPTA  $g \Gamma_n \Gamma \gamma / \Gamma$ 

FRCUM Fractional cumulative yield FRIND Fractional independent yield

RVAL R-value

# Appendix E

# **Example of an EXFOR Entry**

Attached is an example of a complete entry in the EXFOR format.

!			1	1	<b>.</b>		=
TRANS	X023		i			x005500000000	-
ENTRY	X0055	i	i			X005500000001	- 8
SUBENT	X0055001	20000424				X005500100001	ı
BIB	11	20				X005500100002	
INSTITUTE	(1USAPEN,4	RUSKUR)				X005500100003	i
REFERENCE	(J,PR/C,49	,2549,1994	05)			X005500100004	i
AUTHOR	(R.W.ZURMU	HLE,Z.LIU,	D.R.BENTON,	S.BARROW, N.W	IIMER,	x005500100005	ı
				.V.Z.GOLDBE		x005500100006	ı
	M.S.GOLOVK			,	- ,	x005500100007	- 8
TITLE	i	•	luster trans	sfer by angu	ılar	x005500100008	i
		n measurem		orer by ange	1141	x005500100009	ı
FACILITY	(VDGT, 1USA		CIICB			x005500100000	I
	# ` ·	•	lf gunnortir	ng 12C targe	+ 11004	X005500100010 X005500100011	ı
SAMPLE			II-supportII	ig izc targe	et usea.		i
METHOD	(BCINT, SIT					X005500100012	ı
DETECTOR				analyzed in	a double	X005500100013	i
			ectrometer.			X005500100014	i
				in the foca	_	X005500100015	ı
	B	_		itive silico		X005500100016	ı
				to stop bea		X005500100017	I
	-			strike the d		X005500100018	ı
ADD-RES	(COMP).Dis	torted Wav	e Born Appro	oximation an	nd Hauser	X005500100019	i
	Feshbach F	ormalism.				X005500100020	I
STATUS	(APRVD) Ap	proved by	author, 5 Ap	pril 2000.		X005500100021	ı
HISTORY	(20000327C					x005500100022	i
ENDBIB	22	0				x005500100023	ı
NOCOMMON	0	0				x005500100024	ı
ENDSUBENT	23	0				x005500199999	- 8
SUBENT	x0055002	20000424				x005500200001	- 8
BIB	6	15				X005500200002	- 8
REACTION			" 0-NE-20,PAR	DA/CRI.)		x005500200002	- 8
EN-SEC	(E-EXC1,12		0 111 20,1111	, DII, CRE,		X005500200004	- 8
EN SEC	(E-EXC2,10					X005500200004	i
	i .		n ingidont l	acom and day	towana	X005500200005	i
	ANG1 is angle between incident beam and deuterons. ANG2 is angle between deuterons and alpha particles.					X005500200000	i
DEMEGRAD							- 8
DETECTOR				into ten seg		X005500200008	- 8
				annulus had		X005500200009	- 8
				adjacent se	egments	x005500200010	i
	i .	wide inact				x005500200011	I
ERR-ANALYS			ty read from			X005500200012	
			t reader und			X005500200013	i
FLAG			the annular			X005500200014	i
	(2.) Data	taken with	position se	ensitive str	rip	X005500200015	
	detectors.					X005500200016	i
STATUS	(CURVE) Da	ta scanned	from Fig.3	in reference	e.	X005500200017	ı
ENDBIB	15	0				X005500200018	I
COMMON	4	3				X005500200019	i
ANG1	E-EXC1	E-EXC2	ANG2-ERR			x005500200020	-
ADEG	MEV	MEV	ADEG			X005500200021	i
0.	13.45	0.	0.4			x005500200022	i
ENDCOMMON	3	0.				x005500200022	
DATA	5	95				x005500200024	i
EN	ANG2-CM	DATA	DATA-ERR	FLAG		x005500200021	I
MEV	ANGZ-CM ADEG	ARB-UNITS	ARB-UNITS	NO-DIM		x005500200025	
33.	8.0	71.	16.	1.			i
33.		71. 34.	•			X005500200027	
i	11.3	•	8.	1.		X005500200028	
33.	14.5	35.	7.	1.		X005500200029	
33.	16.7	30.	4.	2.		X005500200030	i
33.	17.3	26.	5.	1.		x005500200031	i
•••				•••		TO 0 F F 0 0 0 0 0 0 5 5 5	
33.	108.0	11.0	4.0	2.		x005500200075	ĺ

42.	11.4	28.0	4.	1.	x005500200076
42.	15.9	17.7	2.	1.	x005500200077
42.	17.7	18.7	2.5	2.	x005500200077
42.	19.9	16.7	1.8	1.	x005500200078
42.		10.7			X005500200079
42.	 112.7	5.9	 1.5	2.	x005500200122
ENDDATA	97	0			X005500200123
ENDSUBENT	122	0			X005500299999
SUBENT	X0055003	20000424			X005500300001
BIB	3	3			X005500300002
REACTION	= :		: )-NE-20,PAR,	. DA . D )	X005500300003
ERR-ANALYS			uncertainty		X005500300004
STATUS			e III in ref		X005500300005
ENDBIB	3	110 10.01			x005500300006
COMMON	1	3			x005500300007
EN	E-EXC	3			X005500300008
MEV	MEV				X005500300009
33.	13.45				x005500300010
ENDCOMMON	3				x005500300011
DATA	3	5			x005500300012
ANG	DATA	DATA-ERR			x005500300013
ADEG	MB/SR	PER-CENT			x005500300014
6.01	0.39	10.			x005500300015
12.3	0.40	10.			x005500300016
18.3	0.27	11.			x005500300017
30.4	0.28	11.			x005500300018
36.5	0.27	11.			x005500300019
ENDDATA	7				x005500300020
ENDSUBENT	19				x005500399999
SUBENT	X0055004	20000424			x005500400001
BIB	3	3			x005500400002
REACTION	(6-C-12(7-	N-14,D+A)10	)-NE-20,PAR,	: SIG)	x005500400003
ANALYSIS	(INTAD)				X005500400004
ERR-ANALYS	(DATA-ERR)	Absolute u	uncertainty	given.	x005500400005
STATUS	(DEP, X0055	003) Data t	aken from t	ext in refere	nce. X005500400006
ENDBIB	3				x005500400007
NOCOMMON	0	0			X005500400008
DATA	3	1			x005500400009
EN	E-LVL	DATA	DATA-ERR		X005500400010
MEV	MEV	MB	MB		X005500400011
33.	13.45	3.6	0.5		X005500400012
ENDDATA	3				X005500400013
ENDSUBENT	12				x005500499999
ENDENTRY	3				x005599999999
ENDTRANS	1				Z999999999999